REVIEW



Genetic modification strategies for enhancing plant resilience to abiotic stresses in the context of climate change

Amman Khokhar¹ • Muhammad Shahbaz¹ • Muhammad Faisal Maqsood² • Usman Zulfiqar³ • Nargis Naz² • Usama Zafar Iqbal¹ • Maheen Sara⁴ • Muhammad Aqeel⁵ • Noreen Khalid⁶ • Ali Noman⁷ • Faisal Zulfiqar⁸ • Khalid M. Al Syaad⁹ • Manal Abdullah AlShaqhaa¹⁰

Received: 8 May 2023 / Revised: 18 July 2023 / Accepted: 2 August 2023 / Published online: 29 August 2023 © The Author(s), under exclusive licence to Springer-Verlag GmbH Germany, part of Springer Nature 2023

Abstract

Enhancing the resilience of plants to abiotic stresses, such as drought, salinity, heat, and cold, is crucial for ensuring global food security challenge in the context of climate change. The adverse effects of climate change, characterized by rising temperatures, shifting rainfall patterns, and increased frequency of extreme weather events, pose significant threats to agricultural systems worldwide. Genetic modification strategies offer promising approaches to develop crops with improved abiotic stress tolerance. This review article provides a comprehensive overview of various genetic modification techniques employed to enhance plant resilience. These strategies include the introduction of stress-responsive genes, transcription factors, and regulatory elements to enhance stress signaling pathways. Additionally, the manipulation of hormone signaling pathways, osmoprotectant accumulation, and antioxidant defense mechanisms is discussed. The use of genome editing tools, such as CRISPR-Cas9, for precise modification of target genes related to stress tolerance are highlighted. Understanding and harnessing the potential of genetic modification strategies can contribute to the development of resilient crop varieties capable of withstanding adverse environmental conditions caused by climate change, thereby ensuring sustainable agricultural productivity and food security.

Keywords Genome editing · Genetic engineering · Abiotic stress · Crop improvement · CRISPR/Cas9

Muhammad Shahbaz shahbazmuaf@yahoo.com

- Usman Zulfiqar usman.zulfiqar@iub.edu.pk
- ¹ Department of Botany, University of Agriculture, Faisalabad, Pakistan
- ² Department of Botany, The Islamia University of Bahawalpur, Bahawalpur, Pakistan
- ³ Department of Agronomy, Faculty of Agriculture and Environment, The Islamia University of Bahawalpur, Bahawalpur 63100, Pakistan
- ⁴ Department of Nutritional Sciences, Government College Women University, Faisalabad, Pakistan
- ⁵ State Key Laboratory of Herbage Improvement and Grassland Agro-ecosystems (SKLHIGA), College of Ecology, Lanzhou University, Lanzhou 730000, Gansu, People's Republic of China

- ⁶ Department of Botany, Government College Women University Sialkot, Sialkot, Pakistan
- ⁷ Department of Botany, Government College University, Faisalabad, Pakistan
- ⁸ Department of Horticultural Sciences, Faculty of Agriculture and Environment, The Islamia University of Bahawalpur, Bahawalpur 63100, Pakistan
- ⁹ Biology Department, Faculty of Science, King Khalid University, P.O. Box 9004, Abha 61413, Saudi Arabia
- ¹⁰ Department of Biology, College of Science, King Khalid University, Abha 61413, Saudi Arabia

Introduction

Genetic modification in agriculture has emerged as a promising approach to address the challenges posed by climate change and enhance the resilience of crops (Jacobsen et al. 2013). The increasing global population and the impacts of climate change on agricultural productivity necessitate innovative strategies to sustainably increase food production and mitigate environmental stressors (R. Singh and Singh 2017). Scheelbeek et al. (2018) conducted a review that highlighted the anticipated impact of climate change on vegetable and legume yields. The findings revealed significant reductions in vegetable yields, with an average decrease of 34.7% projected for a 50% decline in water availability and a reduction of 31.5% for a temperature increase of 4°C above a baseline of 20°C (Scheelbeek et al. 2018).

These estimates demonstrate that the contemporary world is facing severe negative impacts from global warming and climate change, which pose significant threats to the environment (Shakoor et al. 2011). The global phenomenon of climate change, marked by escalating temperatures, shifting rainfall patterns, and more frequent occurrences of extreme weather events, presents substantial challenges to agricultural systems on a global scale (Duchenne-Moutien and Neetoo 2021). These changes disrupt the delicate balance between crops, pests, and diseases (Fand al. 2012; Patz et al. 2000), leading to reduced crop yields (Olesen and Bindi 2002), compromised nutritional quality (Louis and Hess 2008), and decreased overall food security (Schmidhuber and Tubiello 2007). In light of these challenging circumstances, genetic modification is often seen as a promising solution for addressing pressing issues such as food security and environmental sustainability (Joy 2000). Currently, approximately 525 different transgenic events across 32 crop species have been approved for cultivation in various regions around the world (Kumar et al. 2020), providing substantial evidence of the valuable contributions these crops make to the global economy.

The objective of genetic modification in agriculture is to incorporate favorable characteristics into crops by precisely modifying their genetic material (Gepts 2002). This technology enables scientists to enhance crop resilience by incorporating genes that confer tolerance to abiotic stresses such as drought, heat, salinity, and extreme temperatures (Bacha and Iqbal 2023(Lal et al. 2008). Additionally, genetic modification offers opportunities to improve nutritional content, increase yield potential, and enhance resistance to pests and diseases (Hall and Richards 2013; Uzogara 2000) (Parmar et al. 2017). One of the primary objectives of genetic modification in agriculture is to increase crop tolerance to abiotic stresses. By introducing specific genes into plant genomes, researchers have been successful in enhancing plants' ability to withstand adverse environmental conditions (Sedeek et al. 2019). Genetically modified crops display enhanced traits such as improved water-use efficiency (Flexas et al. 2013) and increased photosynthetic capacity (Ku et al. 2000) and superior nutrient uptake (Bouis et al. 2003), empowering them to flourish in demanding climatic conditions.

Furthermore, genetic modification allows for the enhancement of nutritional content in crops, addressing the growing concern of malnutrition and dietary deficiencies (Graham et al. 2001). Through the manipulation of genes involved in nutrient metabolism and biofortification strategies (Bhambhani et al. 2021), scientists can enrich crops with essential vitamins, minerals, and other beneficial compounds, thereby improving the nutritional value of the harvested produce (Zhao et al. 2020). A global meta-analysis on the impact of transgenic crop adoption has shown that, on average, the use of transgenic technology results in a 22% increase in crop yields, leading to a 68% estimated increase in farmer profits (Klümper and Qaim 2014).

Despite these significant successes, widespread public acceptance of transgenic crops has been challenging to achieve. Concerns about the insertion of foreign genes have led to negative attitudes and reluctance towards their adoption and use. In response to these concerns, two new techniques, intragenesis and cisgenesis, have been developed as alternative approaches that address some of the concerns associated with transgenesis (Rommens et al. 2007; Schouten et al. 2006). To gain widespread social acceptance of genetically modified crops, it is crucial to demonstrate their potential socioeconomic benefits, particularly in developing countries that are grappling with economic adversity and food insecurity due to climate change (Zetterberg and Edvardsson Björnberg 2017) (Séralini et al. 2011) (Dale, Clarke, and Fontes, 2002). Achieving this goal requires further research and the development of policies that address stakeholders' concerns and ensure that the benefits of genetically modified crops are accessible to those who need them most.

In conclusion, genetic modification in agriculture offers promising solutions to address the challenges posed by climate change and enhance crop resilience. By incorporating favorable traits into crops, such as tolerance to abiotic stresses and improved nutritional content, genetically modified crops have the potential to increase agricultural productivity, improve food security, and mitigate the negative impacts of environmental variations. However, addressing concerns related to safety, public acceptance, and equitable access to the benefits of genetic modification is crucial for the responsible deployment of these technologies. This review aims to evaluate the effectiveness of genetic modification in enhancing crop tolerance to abiotic stress factors and its potential implications for sustainable agriculture.

Interplay of genetic modification and climate change: opportunities and challenges in enhancing plant resilience

Global warming and industrial pollution have a detrimental impact on plant life, affecting various aspects such as growth, physiology, metabolism, immunity, development, and biochemical pathways (Cao et al. 2023) (Al-Khayri et al. 2023; Sun et al. 2023; Kim et al. 2022; Liu et al. 2023; Ahammed et al. 2023; Sim et al. 2023). To counter these challenges and enable plants to withstand environmental stress, new genetic modification (GM) techniques have emerged, successfully developing novel species capable of tolerating climatic extremes (Zhang and Zhu 2023).

Studying the interplay of genetic modification and climate change is crucial in this review to identify opportunities and challenges in enhancing plant resilience. Understanding how genetic modification strategies can help plants withstand climate-related stressors is essential for ensuring food security and sustainable agriculture in a changing climate. Recent advancements in genomic research and molecular biology, particularly in the field of genome editing, offer promising prospects for enhancing crop yields, disease resistance, and tolerance to environmental stress (Yarra and Sahoo 2021; Molla et al. 2021; Liu et al. 2022a). The utilization of genetic modification holds potential for enlarging the medicinal and economic value of plants (Ghimire et al. 2023). However, the development and introduction of new GM techniques remain limited and controversial (Eckerstorfer et al. 2020).

Genetic modification can play a crucial role in mitigating the effects of climate change by reducing the carbon footprint of agriculture. Through the development of genetically modified crops that require fewer inputs like fertilizers and pesticides, greenhouse gas emissions contributing to climate change can be lowered (National Academies of Sciences and Medicine 2016; Zhou et al. 2021). Researchers are actively working on developing crops capable of withstanding water scarcity, pests, and diseases, enabling food production in areas prone to extreme weather events (Howell et al. 2018). The increasing interest and advantages of gene editing have stimulated global research in this field (Strobbe et al. 2023). While there is scientific consensus on the safety of GM crops for both human health and the environment, a significant portion of the US adult population still holds concerns regarding their potential negative impacts (Suldovsky and Akin 2023).

Different countries have varied responses to genetically modified (GM) crops. Some ASEAN countries, including the Philippines, Myanmar, Vietnam, and Indonesia, have approved the cultivation of GM crops such as maize, cotton, and sugarcane (Amirhusin 2023). In Korea, extensive research on GM plants, such as rice, pepper, lettuce, and grass, is underway alongside the importation of GM soybeans, corn, firewood, and canola (Choi et al. 2023). Conversely, Europe has strict regulations on genetically modified organisms (GMOs) due to negative consumer attitudes towards their use (Strobbe et al. 2023). China has made significant progress in adopting and commercializing Bt plants to address pest-related challenges, but a consumer survey revealed mixed views on GM foods (Chen et al. 2011; Cui and Shoemaker 2018). Russia prohibits the commercial cultivation of transgenic crops, despite having ample land available for cultivation (Chokheli et al. 2021). In Turkey, a pilot survey highlighted a lack of knowledge and confidence among adults regarding genetic modification, with a significant portion expressing concerns about GM foods (Basaran, Kilic, Soyyigit, and Sengun,

To recap, the interaction of genetic modification and climate change reveals potential opportunities and challenges in fortifying plant resilience. Genetic modification offers avenues for improving crop productivity, enhancing disease resistance, and increasing tolerance to environmental stresses. However, further research and consideration of public attitudes and international variations are necessary. By leveraging genetic modification, we can foster sustainable agriculture and confront the impacts of climate change head-on.

Mechanism of genetic modification in plants

Genetic diversity is a valuable asset for genetic research and the improvement of plant traits (Mao et al. 2019). Traditionally, plant breeders relied on natural variations to select the best genetic combinations (Mao et al. 2019). However, genetic modification, also known as genetic engineering, has provided a more effective method to expand the plant breeders' toolkit against pathogens and diseases (Van Esse et al. 2020). It involves introducing novel genetic variations into plants to develop new varieties. In the past, plant breeders used chemical compounds and irradiation to induce heritable mutations in plants, aiming to create new traits or variations (Hartwell et al. 2011). However, these random mutagenesis methods had limitations, and identifying specific mutations was labor-intensive (Novak and Brunner 1992; Oladosu et al. 2016).

With advancements in modern genetics, mutation practices have become more precise and less laborintensive. Next-generation sequencing (NGS) has facilitated easy mapping and identification of causal mutations (Santosh Kumar et al. 2020). Induced mutagenesis techniques now aid in developing varieties that closely resemble their parents, with minor attribute differences and no environmental threats. Plant breeders currently employ various mutation techniques to improve plant phenotypic characteristics, including stress tolerance, nutritional value, quality traits, climate resilience, and herbicide resistance (Šamajová et al. 2013; Tien Lea et al. 2016; Lenaerts et al. 2019; Anderson and Song 2020; Mall et al. 2019). To fully comprehend the significance of genetically modified (GM) crops, it is crucial to understand the mechanism underlying genetic modification in plants. This knowledge helps evaluate the advantages, risks, and implications of GM crops, enabling informed decisions and progress in agricultural biotechnology.

The process of developing genetically modified crops involves several intricate steps to ensure that the desired traits are successfully introduced and properly evaluated before commercialization. Researchers begin by investigating genetic sequences, metabolic pathways, and biochemical processes to identify the specific genes of interest (Jankowicz-Cieslak et al. 2017). Induced mutagenesis is then utilized as an effective tool to locate and map these important genes within the plant's genome.

Once the target genes are identified, researchers employ recombinant DNA technology to insert the gene of interest into the plant's DNA at specific sites. This gene may originate from the same species or a different species, depending on the desired trait (Irwin 2001). The process of molecular characterization is then undertaken to analyze the transgene and determine its exact location and the nature of its insertion (Thole et al. 2009).

To confirm the successful genetic modification, researchers conduct laboratory tests using techniques like PCR, DNA sequencing, and Southern blotting. These tests validate the presence and accuracy of the inserted gene within the plant's DNA (Ahmed 2002). After laboratory testing, the next crucial step involves greenhouse testing. Here, researchers evaluate the growth, development, and expression of the introduced trait in the genetically modified plants. They observe how the plant behaves in response to various factors such as pests, herbicides, and different weather conditions. Additionally, they assess the yield and product quality to determine the potential of the genetically modified plant for future commercial cultivation (Veress et al. 2013).

Once all testing is completed, the genetically modified plant must undergo regulatory approval before it can be

commercialized and released to the market. Data from laboratory, greenhouse, and field testing is compiled and submitted to regulatory agencies for thorough review (Nap et al. 2003; Fig. 1). These regulatory agencies assess the safety, environmental impact, and potential risks associated with the genetically modified crop to ensure its safety for human consumption and the environment.

Overall, the process of developing genetically modified crops involves meticulous scientific research, laboratory testing, greenhouse evaluation, and regulatory scrutiny. These steps are essential to ensure the successful and responsible use of genetically modified crops in agriculture, promoting food security and sustainable farming practices. In conclusion, genetic modification has revolutionized plant breeding, enabling the precise introduction of desirable traits. Advances in technology and rigorous testing ensure safety and efficacy. These advancements hold great potential for addressing agricultural challenges and promoting sustainable food production.

Gene editing and CPISPR-Cas9 technology

Advances in genome engineering have significantly transformed our ability to modify genomes with unprecedented accuracy, surpassing previous limitations (Voytas 2013). Genome engineering involves manipulating the genes of living organisms through various techniques, including deletion, substitution, and insertion. Among the cutting-edge tools available for genome engineering, the CRISPR-Cas9 system has emerged as the prevailing approach today. It relies on Clustered Regularly Interspaced Short Palindromic Repeats and associated protein 9 (El-Mounadi et al. 2020).

Compared to other genome editing tools like zinc finger nucleases (ZFNs) and transcriptional activator-like effector nucleases (TALENs), the CRISPR/Cas9 system offers distinct advantages, making it the method of choice for many researchers. Notably, CRISPR/Cas9 enables faster, cheaper, and highly efficient editing of genomes with greater precision (Shi et al. 1996; Voytas 2013).

Researchers have embraced CRISPR/Cas9 due to its versatility and ease of use, allowing for targeted modifications in various organisms across different scientific disciplines. Its wide adoption has accelerated progress in fields like agriculture, medicine, and biotechnology, opening new possibilities for disease treatment, gene therapy, and the development of genetically modified crops with improved traits.

By utilizing the CRISPR/Cas9 system, scientists can now manipulate specific genes with unprecedented precision, leading to a deeper understanding of genetic functions and unlocking new avenues for research and applications.

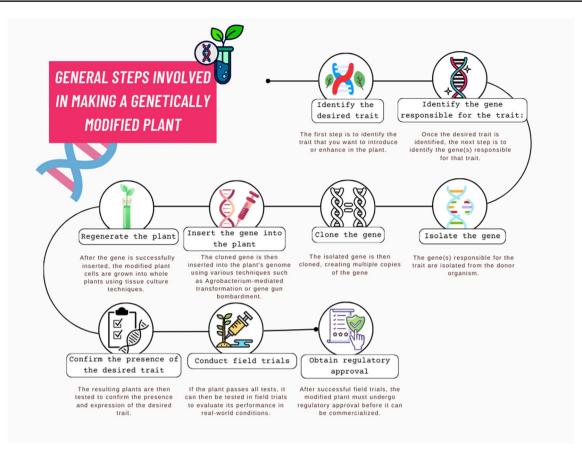


Fig. 1 General steps involved in making genetic modified crops

As a result, CRISPR/Cas9 has revolutionized genome engineering, propelling the scientific community into an era of unprecedented possibilities for genetic manipulation and gene editing (Shi et al. 1996).

Since its emergence in 2012, CRISPR/Cas9 has played an essential role in biological research, enabling precise manipulation of DNA sequences within cells and serving as a valuable tool for researchers. Despite not being a new concept or the first DNA editing technology, CRISPR/Cas9's unique properties of single effector enzymes make a critical difference in experimental (Capecchi 2005; Pyzocha and Chen 2018). The technique involves several steps: designing a guide RNA (gRNA) complementary to the target DNA sequence and combining the gRNA with the Cas9 enzyme to cut the DNA at the target site (Gao and Zhao 2014). This creates a double-strand break, which can be repaired using non-homologous end joining (NHEJ) or homology-directed repair (HDR) pathways (Chu et al. 2015; Feng et al. 2023; Su et al. 2016). NHEJ often leads to small insertions or deletions that disrupt the target gene's function, while HDR allows for specific changes in the DNA sequence (Malzahn et al. 2017). To confirm the desired changes, the edited DNA is amplified and sequenced (Jiang 2013). The accompanying Fig. 2 illustrates the steps involved in the CRISPR/Cas9 technique.

CRISPR/Cas9 has facilitated the development of transgenic crops through user-friendly tools and guides. These genetically modified plants efficiently address the harmful effects of climate change and ensure future food security (Haque et al. 2018).

In conclusion, advances in genome engineering, particularly with the CRISPR-Cas9 system, have revolutionized DNA modification, offering precise and efficient editing capabilities. This technology has been widely utilized in biological research, enabling targeted changes to DNA sequences. Additionally, it has facilitated the development of transgenic crops to address climate change and enhance food security. Genome engineering has opened up new opportunities for scientific exploration and practical applications.

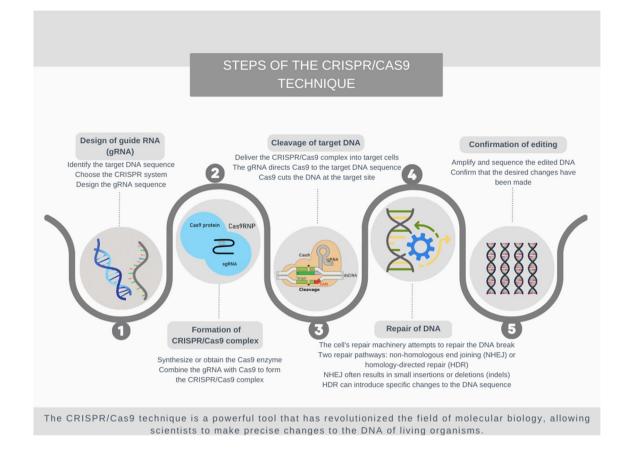


Fig. 2 CRISPR/Cas9 technique working principle and steps

Transgenic approaches

Given the compelling evidence of climate change and its anticipated impacts, it is crucial to adopt a comprehensive approach to agricultural adaptation (Howden et al. 2007). Adapting to climate variability is essential for both assessing the impacts and developing effective policies (Smit et al. 2000). Climate change poses a significant threat to agricultural production, emphasizing the need to enhance climate resilience in agriculture. Research suggests that genetic modification, in conjunction with other sustainable agricultural practices, can help mitigate the effects of climate change on agriculture (Akhtar et al. 2021; Zhou et al. 2021). Promoting genetic diversity in crops is also a valuable strategy for building resilience (Garland and Curry 2022). Advances in plant biotechnology, such as genetically modified (GM) crops, have contributed to improving the genetic diversity of crops and their ability to adapt to changing climatic conditions, thus safeguarding agricultural production in the face of a changing climate (Sainger et al. 2015; Garland and Curry 2022; Fig. 3).

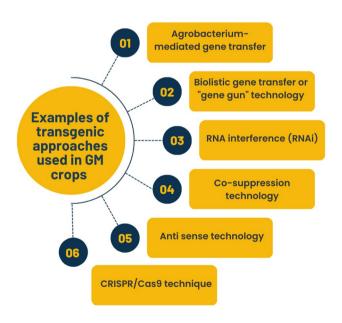


Fig. 3 Transgenic approaches used to develop genetically modified crops

Advantages of genetic modification in adapting to climate change

In light of the compelling evidence of climate change and its anticipated impacts, the adoption of a comprehensive approach to agricultural adaptation has become imperative (Howden et al. 2007). Adapting to climate variability is crucial for assessing impacts and developing effective policies (Smit et al. 2000). The increasing threat of climate change to agricultural production necessitates the implementation of strategies to enhance climate resilience. A study by Akhtar et al. (2021) suggests that genetic modification, in combination with other sustainable agricultural practices, should be employed to mitigate the effects of climate change on agriculture (Zhou et al. 2021). Another effective approach to enhancing resilience is the promotion of genetic diversity in crops (Garland and Curry 2022). Advancements in plant biotechnology, particularly genetically modified (GM) crops, have significantly contributed to improving the genetic diversity of crops (Sainger et al. 2015). This enhancement equips crops with the ability to adapt to changing climatic conditions and safeguards agricultural production in the face of a changing climate (Garland and Curry 2022; Fig. 4).

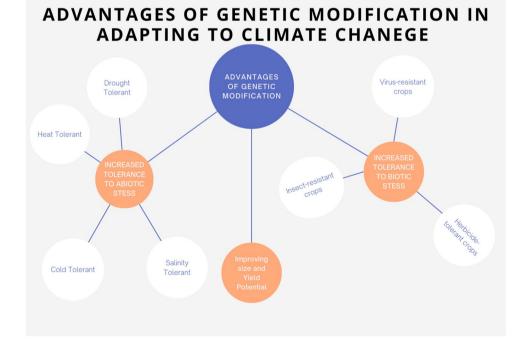
Increase tolerance to abiotic stress

Abiotic stress refers to the stress caused by non-living factors, negatively impacting plant development and

growth. Examples of abiotic stress include drought, salinity, pollutants, and heavy metals (Hernández 2019; Ramadan et al. 2023; Shukla et al. 2016; Saeed et al. 2023; Choudhary et al. 2019; Zulfiqar and Ashraf 2022). These stresses disrupt metabolic and physiological processes in plants, such as respiration (Flexas et al. 2006; Zulfigar 2021), water uptake (Abobatta 2020), and photosynthesis (Khan et al. 2010), leading to reduced yield (Wang et al. 2013), poor growth (Hasanuzzaman et al. 2018), and plant mortality (Nawaz et al. 2010). Mitigating abiotic stress is a significant challenge in agriculture, requiring an understanding of plant response mechanisms (Suzuki et al. 2014). Liu et al. (2022b) reported the molecular characterization of the isoflavone 2'-hydroxylase gene (CtCYP81E8) in safflower, revealing positive insights into flavonoid accumulation and abiotic stress tolerance in safflower plants (Liu et al. 2022b). Unfortunately, global warming exacerbates these stresses, making the situation worse. This highlights the urgent need for research and innovation in developing stress-tolerant crops to ensure food security and sustainability in the face of climate change (Kawakami et al. 2010).

To address global climatic stress, CRISPR/Cas-mediated gene editing can enhance crop plant tolerance to abiotic stresses such as temperature, drought, and salinity (Ahmad et al. 2021; Høyland-Kroghsbo et al. 2018; Santosh Kumar et al. 2020). The CRISPR/Cas system is highly efficient, specific, time-efficient, and cost-effective (Bhat et al. 2021). Recent studies indicate that CRISPR/Cas editing can target complex quantitative genes associated with abiotic stress

Fig. 4 The advantages of genetic modification in crop production



factors (Mushtaq et al. 2018). For instance, genes like phytoene desaturase (*OsPDS*), mitogen-activated protein kinase (*OsMPK2*), and betaine aldehyde dehydrogenase (*OsBADH2*) in rice can be edited, leading to improved abiotic stress tolerance (Kaur et al. 2018; Kumar et al. 2023; Ashokkumar et al. 2020). These findings highlight the potential of CRISPR/Cas-based editing to enhance crop resilience in challenging environments (Debbarma et al. 2019; Lin et al. 2020; Lou et al. 2017).

Notably, the manipulation of ethylene responsible factor (ERF) and stress/ABA-activated protein kinase 2 (SAPK2) genes through CRISPR/Cas editing has shown improved abiotic stress tolerance in rice (Debbarma et al. 2019; Lou et al. 2017). CRISPR/Cas technology has demonstrated its versatility in genome editing across various crops, including maize, rice, tomato, soybean, sorghum, flax, camelina, cotton, rapeseed, lettuce, potato, cucumber, watermelon, grapefruit, apple, and oranges (Chilcoat et al. 2017; Lin et al. 2020; Vu et al. 2020; Mao et al. 2016). This powerful tool offers new possibilities for crop improvement, enabling precise and efficient modifications in plant genomes (Chilcoat et al. 2017; Lin et al. 2020; Vu et al. 2020; Mao et al. 2016). Please refer to Table 1 for examples of successful genetic modification to improve abiotic stress tolerance in various crops.

Drought tolerance

Drought tolerance (DT) refers to the ability of plants to maintain a certain level of physiological activity even in severe drought conditions. This is achieved through the regulation of thousands of genes and metabolic pathways that help to reduce or repair the damage caused by drought stress (Fang and Xiong 2015). The International Service for the Acquisition of Agri-biotech Applications (ISAAA) released a report in 2019 which revealed that 29 countries had adopted biotech crops, including those with drought tolerance traits. The report indicates that 15.4 million farmers were planting these crops. Notably, countries such as the USA, Brazil, and South Africa have already commercialized drought-tolerant maize and soybean varieties (Clive 2008). Researchers demonstrated the potential of CRISPR/Cas9 technology in improving the resilience of rice to drought conditions, in 2016 by editing the OsDREB gene and in 2017 by editing the ARGOS8 gene. The OsDREB gene editing resulted in the generation of inheritable mutations that improved the plant's tolerance to abiotic stress; in parallel, ARGOS8 gene editing approach resulted in a significant increase in grain yield under drought conditions, without any loss of yield under optimal growth conditions (Hoang et al. 2016; Shi et al. 2017). Conversely, in 2018, scientists modify the *OsERF109* gene in rice. The resulting edited plants displayed enhanced tolerance to abiotic stress factors such as salt and drought (Mishra et al. 2018). Moreover, according to the recent work by Wang et al. (2023), research on cytochrome P450s in safflower unveils their vital role in regulating flavonoid accumulation, providing valuable insights for enhancing plant natural products (Wang et al. 2023). Similarly, scientists have successfully modified the *CBF4* gene in tomato plants, which plays a crucial role in the plant's response to drought stress. The edited plants exhibited improved drought tolerance and showed increased yields under water-limited conditions (Lin et al. 2020).

Correspondingly, drought-tolerant maize (Zea mays) has been genetically engineered to express the C₄ photosynthesis pathway enzyme pyruvate orthophosphate dikinase (PPDK). This modification enhances the plant's ability to conserve water and maintain photosynthesis under drought conditions, resulting in improved yield and productivity. On the same pattern, Liu et al. (2019) identified a gene in maize that controlled the plant's response to drought stress and used CRISPR-Cas9 gene editing technology to modify the gene. The resulting plants had improved drought tolerance and increased yield under water-limited conditions (Cummins et al. 2019; Gassmann et al. 2011; Koziel et al. 1993; Vaughn et al. 2005). Currently, researchers are identifying genes that control the plant's response to water stress and used CRISPR-Cas9 to modify that gene. The resulting plants have improved drought tolerance and increase yield under waterlimited conditions; in this pattern, Ha et al. (2021) developed a genetically modified soybean plant with improved drought tolerance (Cai et al. 2021).

All these successful examples of GM crops highlight the potential of CRISPR/Cas9 technology to develop crops that can withstand environmental stressors such as drought, which could contribute to ensuring global food security in the face of climate change (Munaweera et al. 2022). While genetic modification can play an important role in developing such drought-tolerant crops, it is important to consider the potential environmental and social impacts of such crops and to ensure that they are developed and used responsibly and ethically (Cai et al. 2021).

Heat tolerance

Drought tolerance (DT) refers to a plant's ability to maintain physiological activity even in severe drought conditions. It involves the regulation of numerous genes and metabolic pathways that help mitigate the damage caused by drought stress (Fang and Xiong 2015). The adoption of biotech crops, including those with drought tolerance traits, has been observed in 29 countries, with

Table 1 Case studies of successful application of genetic modification in agriculture to tackle climate change impacts

Crops	Gene added	Effect or improved traits	Reference
Alfalfa	AVP1 gene from Arabidopsis thaliana	Improved salt and drought tolerance and photosynthetic rate	Bao et al. (2009)
Rice	AtHSP101 gene from Arabidopsis thaliana	Improved heat tolerance, better growth in recovery phase, no adverse effects on growth and development	Katiyar-Agarwal et al. (2003)
Soybean	GmHSFA1 gene from Glycine max	Enhanced thermotolerance, no abnormality in the development and growth	Zhu et al. (2006)
Cotton	AsHSP70 gene from Agave sisalana	Improved heat tolerance and boll production, higher chlorophyll, proline, and soluble sugar contents	Batcho et al. (2021)
Tomato	LeAN2 gene from Lycopersicum esculentum	Improved heat tolerance, high photosynthetic rate, fresh weight and antioxidant activity, lower ROS	Meng et al. (2015)
Tobacco	EcDREB2A gene from Eleusine coracana	Enhanced thermotolerance, seed germina- tion, fresh and dry weight, and increased stomatal conductance	Singh et al. (2021)
Creeping bentgrass	OsSIZ1 gene from Oryza sativa	Enhanced thermotolerance, water retention and cell membrane integrity, photosynthe- sis, and growth	Shiferaw et al. (2013)
Wheat	BADH gene from Atriplex hortensis	Enhanced heat and drought tolerance, higher photosynthetic rates under heat and drought stress, increased membrane stabil- ity under heat stress	He et al. (2008)
Canola	AtNHX1 gene from Arabidopsis thaliana	Improved salt tolerance up to 200 mM NaCl; seed yield and seed oil quality were not affected by salt stress	Zhang et al. (2001)
Eggplant	TaNHX2 gene from Triticum aestivum	Improved salt tolerance and growth, higher RWC and chlorophyll content, reduced MDA and ROS	Yarra and Kirti (2019)
Apple	<i>MdNHX1</i> gene from <i>Malus</i> × <i>domestica</i> <i>Borkh</i>	Improved salt tolerance, high K+ /Na+ ratio in the leaves	Li et al. (2010)
Soybean	GmCLC1 gene from Glycine max	Enhanced salt tolerance, lower relative elec- trolyte leakage	Wei et al. (2016)
Maize	ZmbZIP4 gene from wild Zea mays	Enhanced salt, drought, and osmotic stress tolerance	Ma et al. (2018)
Potato	P5Cs gene from Arabidopsis thaliana	Increased salt tolerance and proline content, less altered tuber yield and weight	Hmida-Sayari et al. (2005)
Peanut	AVP1 gene from Arabidopsis thaliana	Improved salt and drought tolerance, biomass, and photosynthetic rate and higher yields	Wijewardene et al. (2020)
Sugarcane	AVP1 gene from Arabidopsis thaliana	Enhanced salt and drought stresses and robust root system	Kumar et al. (2020)
Grapevine	VaNCED1 gene from Vitis amurensis	Improved drought tolerance, higher growth, lower leaf stomatal density, and lower photosynthesis rate	He et al. (2018)
Rapeseed	NCED3/ABAR/CBF3/LOS5/ICE1	Enhanced heat, salinity, osmotic stress, and cold tolerance, greater yield, biomass, spikelet number, and grain number	Wang et al. (2018)
Rice	OVP1 gene from species of Oryza sativa	Enhanced salt tolerance and membrane sta- bility and higher chlorophyll content	Kim et al. (2020)
Rice	OsbZIP46CA1/SAPK6	Improved drought, heat, and cold tolerance, higher yield, biomass, spikelet number, and grain number	Chang et al. (2017)

approximately 15.4 million farmers involved (ISAAA 2019). Notably, countries like the USA, Brazil, and South Africa have already commercialized drought-tolerant maize and soybean varieties (Clive 2008). CRISPR/ Cas9 technology has demonstrated potential in enhancing drought resilience in crops. In rice, editing the OsDREB and ARGOS8 genes resulted in inheritable mutations that improved drought tolerance and grain yield, respectively (Hoang et al. 2016; Shi et al. 2017). Similarly, editing the OsERF109 gene in rice enhanced tolerance to salt and drought stress (Mishra et al. 2018). In tomato plants, modifying the CBF4 gene through CRISPR/Cas9 editing improved drought tolerance and increased yields (Lin et al. 2020). Drought-tolerant maize has been genetically engineered to express the PPDK enzyme, which enhances water conservation and photosynthesis under drought conditions, leading to improved productivity (Cummins et al. 2019). Using CRISPR/Cas9, researchers identified a gene in maize that controls the plant's response to drought stress, resulting in improved drought tolerance and increased yield (Liu et al. 2019). The identification and modification of genes associated with water stress response are ongoing research efforts aimed at developing drought-tolerant crops (Ha et al. 2021; Cai et al. 2021).

These successful examples of genetically modified (GM) crops highlight the potential of CRISPR/Cas9 technology in developing drought-tolerant crops, which can contribute to global food security amidst climate change (Munaweera et al. 2022). However, it is crucial to consider the potential environmental and social impacts of GM crops and ensure their responsible and ethical development and use (Cai et al. 2021).

Cold tolerance

Cold stress refers to the detrimental effects of exposure to chilling temperatures below 20°C and freezing temperatures below 0°C on plant growth and development. It directly inhibits metabolic reactions and indirectly induces osmotic, oxidative, and other stresses, limiting the expression of plants' genetic potential (Chinnusamy et al. 2007). To enhance plants' ability to withstand freezing temperatures, researchers have introduced genes encoding antifreeze proteins or transcription factors involved in cold acclimation into plants (Hightower et al. 1991). Genetically modified (GM) plants with improved cold tolerance have been developed, including GM tobacco (Yang et al. 2022), GM tomato (Shah et al. 2016) and GM potato (Muringai et al. 2020).

In 2018, a study used CRISPR/Cas9 technology to create mutants of the C-repeat binding factor 1 (*CBF1*) gene in

tomato plants. The study revealed the role of CBF1 in protecting against cold and chilling injuries. The CBF1 mutants exhibited increased levels of indole acetic acid and hydrogen peroxide, resulting in improved cold tolerance. Additionally, CBF1 was found to prevent electrolyte leakage, indicating its potential for enhancing cold tolerance in crops (Li et al. 2018). In rice, the modification of the OsMYB30 gene in 2016 resulted in improved cold tolerance. The edited plants exhibited enhanced cold tolerance compared to the unedited plants (Zhu et al. 2016). Furthermore, in 2017, editing the SAPK2 gene and modifying the OsANN3 gene in rice improved cold tolerance. The SAPK2-edited plants showed enhanced resistance to cold stress, while modification of the OsANN3 gene led to improved cold tolerance as indicated by reduced relative electrical conductivity. These advancements can contribute to food security in regions with low temperatures where traditional crops struggle to thrive (Lou et al. 2017; Shen et al. 2017).

Salinity tolerance

Salinity tolerance in plants refers to their ability to grow and survive in soils or water with high salt concentrations. This trait is crucial for crops cultivated in areas with saline soils or irrigation water, as it ensures yield stability and food security (Bressan et al. 2008). While there have been successful examples of genetically engineering plants for improved salt tolerance, there are still challenges to overcome before widespread adoption of this technology in agriculture (Fita et al. 2015). One notable application of CRISPR/Cas9 technology was demonstrated in a 2017 study where researchers generated mutants in Arabidopsis thaliana that overexpressed the SOS1 gene, responsible for encoding a plasma membrane Na+/H+ antiporter. The mutants exhibited enhanced salt tolerance and increased biomass production under saline conditions (Wang et al. 2017). Another successful example is reported that CtCYP82G24 overexpression plays a crucial regulatory role in polyethylene glycol-induced osmotic stress tolerance and enhancement of flavonoid accumulation in transgenic Arabidopsis, indicating its significance in plant growth, development, and response to abiotic stresses (Ahmad et al. 2019).

In 2018, scientists used genomic editing to modify genes in rice, including the OsNHX1 gene, which led to improved salt tolerance. Additionally, in 2020, they modified the *OsHKT1* gene, resulting in higher yields and enhanced salt tolerance under saline conditions (Wang et al. 2020; Zhang et al. 2018). These advancements contribute to the development of salt-tolerant crops, but further research is needed to address the remaining challenges in this field.

Increase tolerance to biotic stress

Disease-resistant crops and genetic modification for climate change adaptation

The impact of global warming on crop pests and diseases poses a significant threat to food security (Shrestha 2019; Skendžić et al. 2021). Rising temperatures can accelerate the growth and reproduction rates of pests like aphids and spider mites, leading to increased infestations and crop damage (Mafongoya et al. 2019; Reddy 2013). Longer growing seasons due to warmer temperatures provide more time for pests and diseases to spread, resulting in higher pressure on crops and increased yield losses. Changes in precipitation patterns associated with climate change can also create favorable conditions for pests and diseases, such as promoting the growth of fungal diseases in increased rainfall or humidity, or weakening plants in drought conditions (Walther et al. 2009; Peace 2020; Roos et al. 2011).

Climate change disrupts the ecological balance in agricultural systems by impacting interactions between pests, diseases, and their natural enemies (Chaplin-Kramer and Kremen 2012; Romo and Tylianakis 2013). The effectiveness of beneficial insects and predators that control pest populations can be reduced due to higher temperatures, leading to an increase in pests and crop damage (Lehmann et al. 2020). Additionally, climate change can cause mismatches in the timing of pest and natural enemy activity, further disturbing agricultural ecosystems (Skendžić et al. 2021). These changes in pest and disease dynamics already have significant impacts on crop production and global food systems. To address these challenges, one strategy is the development of pest and disease resistant crops. Genetic modification techniques can be employed to enhance the resistance of crops, thereby increasing their adaptability to climate change (Andualem and Seid 2021). One approach involves introducing genes from other organisms that possess natural resistance to certain diseases (Borrelli et al. 2018). For instance, genes from Bacillus thuringiensis, a soil bacterium producing a protein toxic to insect pests, have been incorporated into crops like cotton and corn through genetic modification techniques (Verma et al. 2011; Sanahuja et al. 2011). As a result, these genetically modified crops exhibit resistance to pests, reducing the reliance on pesticides and enhancing yields (Mathesius et al. 2020).

Another strategy to enhance disease resistance in crops is to augment the plant's natural defense mechanisms against pests and diseases. The gene editing technique CRISPR-Cas9 has been utilized by researchers to modify the expression of genes involved in the plant's defense response (Borrelli et al. 2018). By increasing the expression of these genes, the plant's immune response is strengthened, resulting in improved resistance to pests and diseases (Ahmad et al. 2012). The development of disease-resistant crops is particularly crucial in the context of climate change, as rising temperatures and changing weather patterns are expected to intensify pest and disease pressures (Chakraborty and Newton 2011; Juroszek and Von Tiedemann 2011). Cultivating crops that are resilient to these pressures can help farmers enhance their resilience to the impacts of climate change (Maffioli et al. 2017).

Improving nutritional content and yield potential

The impact of climate change on global food production is expected to be significant, and one potential solution is to develop crops that are nutritionally enhanced and of higher quality (Datta 2013). Scientists at Cold Spring Harbor Laboratory (CSHL) utilized CRISPR/Cas9 technology to precisely engineer genes in tomatoes. By modifying the promoter regions of genes responsible for controlling quantitative traits such as fruit shape, size, and flowering timing, they were able to manipulate plant architecture (Rodríguez-Leal et al. 2017). In rice, researchers mutated three genes (GW2, GW5, TGW6) responsible for negatively regulating seed size, resulting in a significant increase in seed size (up to 30% in triple mutants) (Xu et al. 2016). Enhancing the nutritional quality and yield potential of crops through genetic modification has the potential to promote a more sustainable and equitable food system. However, it is crucial to maintain a balance between the potential benefits of genetically modified crops and the necessity to ensure safety, transparency, and ethical practices.

Technical, social, and financial challenges and concerns

Genetically modified (GM) crops offer potential benefits such as mitigating global warming, increasing crop yield, improving nutrition, and providing resistance against pests and diseases. However, concerns have been raised regarding unintended impacts on non-target organisms, development of herbicide-resistant weeds, and the potential for gene flow to wild relatives (Kumar et al. 2020). Addressing these concerns, scientific evidence dispels urban myths related to GMOs, highlighting the difficulty in finding valid scientific reasons for the lack of universal acceptance of GM technology. Nonetheless, recent research articles have identified unintended impacts of GMOs. Public perception remains a challenge, despite refuting objections related to monarch butterflies, allergen introduction, and other perceived risks (Cui and Shoemaker 2018).

Another concern is the ecological impact and development of resistance in pests, even though

first-generation commercially available transgenic plants have reduced crop yield loss and pesticide use (Fontes et al. 2002; Lu 2008). The potential environmental impact and human health risks associated with GM crops have been investigated extensively. Hybridization with wild relatives and subsequent invasiveness is a concern (Allison Ann Snow et al. 2005), as well as the long-term effects on human health that remain uncertain (Key et al. 2008; Domingo and Bordonaba 2011; Domingo 2016). Regulatory challenges further complicate the GM crop landscape, with varying regulations across countries. Some countries have strict regulations in place, while others have more relaxed policies (Liu and Zhang 2022). For example, Russia prohibits the commercial use of transgenic crops, while Korea imports genetically modified soybeans, corn, and canola, with ongoing research on other GM plants (Chokheli et al. 2021; Choi et al. 2023; B. Ghimire et al. 2020).

Globally, the discussion about the safety and regulation of GM crops continues to be a source of disagreement, leading to opposition and regulatory challenges in various nations. There are concerns related to the reduction of biodiversity and the technical complexities in genetic engineering, specifically in the creation of stable transgenicplants (Carpenter 2011; Fesenko and Edwards 2014; Espinoza Cancino et al. 2013; Wahid et al. 2007; Koźmińska et al. 2018). Scientific studies have highlighted the need for comprehensive risk assessments of GMOs, transparency in regulation, and public engagement in decision-making processes. Technical challenges, including identifying suitable target genes and optimizing gene expression, must also be overcome in developing stress-tolerant GMOs (De Santis et al. 2018; Pallis 2021).

In conclusion, while GM crops hold promise for addressing agricultural challenges, their adoption and acceptance require thorough consideration of scientific and social factors (Sustek-Sánchez et al. 2023). It is essential to address environmental, health, regulatory, and technical challenges to ensure the responsible development and utilization of genetically modified crops.

Ethical and social considerations in the use of genetic modification in agriculture

Alternative technologies, such as cisgenesis and genome editing, may address many issues related to genetically engineered crop varieties with multiple favorable traits. These technologies may help to reduce some of the ethical and social concerns associated with traditional genetic engineering methods. Some potential ethical and social considerations related to genetic modification in agriculture include concerns about the safety of genetically modified crops for human consumption (Delaney et al. 2018) and the environment (Ferry and Gatehouse 2009), potential impacts on biodiversity, (Tiedje et al. 1989), and access to technology by small-scale farmers (Azadi et al. 2016). These issues are complex and require careful consideration by stakeholders from various sectors, including scientists, policymakers, farmers, consumers, and civil society organizations (Bruetschy 2019).

Concerns about the safety of genetically modified crops for human consumption have been a subject of debate and scrutiny in recent years (Al Anouti 2014). To address these concerns and avoid readers losing the train of thought, it is essential to acknowledge some of the studies that have contributed to this apprehension. Several studies have examined the potential allergenicity and unintended effects of genetic modifications on crop plants (Huang and Huang 2017), while long-term studies assessing the impact of genetically modified organisms (GMOs) on human health are also vital (Dona and Arvanitoyannis 2009).

To further strengthen the discussion, it is important to consider additional concerns regarding potential environmental impacts. These impacts include unintended effects on non-target species (Devos et al. 2016) or the development of herbicide-resistant weeds (Kuiper et al. 2000) and development of antibiotic resistance (Goldstein et al. 2005) making potential health risks to humans or animals consuming GMOs (Bakshi 2003). Furthermore, there are concerns about corporate control over seed production (Walters 2004) and intellectual property rights (Wong and Chan 2016), which may limit access to these technologies for small-scale farmers or lead to increased dependence on agribusinesses (Azadi et al. 2016). The alarming rise in global temperatures is an undeniable testament to the urgent need for collective action against climate change (Huang and Huang 2017). As extreme weather events become more frequent and devastating, it is evident that the consequences of inaction will be dire for both the planet and its inhabitants (Buhaug et al. 2008). The time for complacency has long passed, and the responsibility to protect our environment for future generations falls upon all of us ((Giddens 1999). By adopting sustainable practices, transitioning to renewable energy sources (Paris et al. 2022), and implementing effective policies (Antle et al. 2003), we can still steer the course towards a more sustainable and resilient future, where the beauty and diversity of our natural world can thrive once more (Drost et al. 1996), (Crist 2013). On the other hand, proponents of GMOs argue that they have the potential to increase crop yields and productivity (Kavhiza et al. 2022), reduce pesticide use (Phipps and Park 2002), and improve nutritional content in crops (Yan and Kerr 2002). They also point out that genetic modification is just one tool in a larger toolbox of agricultural technologies that can be used to address global food security challenges (Kavhiza et al. 2022). Social considerations include issues related to food security, access to technology, and cultural practices (Maghari and Ardekani 2011). For example, some people may object to GM crops on religious or cultural grounds (Thompson 1997). Additionally, there are concerns that GM crops may exacerbate existing inequalities in access to resources and technology between developed and developing countries (Otsuka 2003). Overall, it is important to consider both the potential benefits and risks associated with genetic modification in agriculture and engage in open dialogue with stakeholders from diverse backgrounds to ensure that these technologies are used responsibly and ethically (Kennedy 1999). Consumer choice is also a big problem as there are concerns about the right of consumers to choose whether or not to consume GM foods and the need for clear labeling and information about the presence of GM ingredients in food products (Sleenhoff and Osseweijer 2013). Another ethical concern is the potential for genetic modification to exacerbate existing inequalities in access to food and resources. For example, if only large agribusinesses can afford to develop and patent genetically modified crops, this could lead to increased concentration of power in the food system and limit access to these crops for small farmers or developing countries (Pechlaner and Otero 2008).

Public concerns surrounding GMOs include worries about long-term health effects (Butler et al. 1999), environmental impact (e.g. cross-contamination and herbicide resistance), and ethical issues with corporate control over seed production and patents (Bawa and Anilakumar 2013), (Raman 2017), (Myskja and Myhr 2020). Understanding these specific concerns is essential for informed discussions on GMO safety and regulation (Irwin 2001). Mainly revolving around their safety for human consumption, potential environmental impact, and ethical considerations (Gaskell et al. 2004), public concerns about GMOs also involve skepticism and opposition due to safety and environmental impact worries (Krimsky 2019). This can create challenges for companies seeking regulatory approval or market acceptance for their products. Addressing these concerns requires transparent communication, rigorous safety assessments, and comprehensive regulations to promote greater acceptance of genetically modified organisms. Overall, it is important for stakeholders involved in genetic modification in agriculture to consider these ethical and social considerations and engage in transparent dialogue with consumers, regulators, and other stakeholders (Costa-Font et al. 2008; Doh and Guay 2006). This can help ensure that the benefits of genetic modification are realized while minimizing any potential negative impacts. However, it is important to note that the use of genetic modification in agriculture is a controversial topic that raises many ethical and social concerns.

Some people argue that genetically modified crops could have negative impacts on people's health and the ecosystem, while others believe that they are necessary to feed a growing population. It is important to consider the potential benefits and risks of genetic modification in agriculture, as well as the broader social and ethical implications of its use (Pellegrino et al. 2018). Policymakers, scientists, and the public should engage in open and transparent discussions about the potential benefits and risks of genetic modification in agriculture to make informed decisions. By fostering dialogue and understanding, we can navigate the complexities of GMOs and work towards responsible and sustainable practices in the field of genetic modification.

In crux, public concerns surrounding genetically modified organisms (GMOs) encompass worries about long-term health effects, environmental impact, and ethical considerations. Understanding these specific concerns is crucial for informed discussions on GMO safety and regulation. Policymakers, scientists, and the public should engage in open and transparent dialogue to address these complex issues responsibly and foster sustainable practices in the field of genetic modification. By considering the potential benefits and risks while being mindful of broader social and ethical implications, we can navigate the complexities of GMOs and work towards a more sustainable future in agriculture.

Conclusion

Considering the ever-increasing global warming and climate change concerns, it is imperative to prioritize the enhancement of plant resilience to abiotic stresses. The adverse effects of climate change on agricultural systems necessitate the development of crops with improved tolerance to drought, salinity, heat, and cold. Genetic modification techniques offer promising avenues for achieving this goal. Transgenic technology has been employed as a powerful tool to enhance plant resilience in the face of abiotic stresses. These strategies encompass the introduction of stress-responsive genes, transcription factors, and regulatory elements to enhance stress signaling pathways. Additionally, the manipulation of hormone signaling pathways, osmoprotectant accumulation, and antioxidant defense mechanisms is explored. Furthermore, the use of genome editing tools, particularly CRISPR-Cas9, for precise modification of target genes is associated with stress tolerance. This technology opens up new possibilities for improving crop resilience by facilitating targeted genetic modifications. The challenges associated with genetic modification for abiotic stress tolerance are acknowledged, and future prospects in this field are highlighted. It is crucial to address regulatory, safety, and ethical considerations while continuing to advance genetic modification strategies for crop improvement. Overall, understanding and harnessing the potential of genetic modification techniques can contribute significantly to the development of resilient crop varieties capable of withstanding adverse environmental conditions caused by climate change. By ensuring sustainable agricultural productivity and food security, these advancements can play a vital role in mitigating the challenges posed by climate change to global food systems.

Acknowledgements The authors are grateful to the Deanship of Scientific Research at King Khalid University for supporting this work under the grant number (R.G.P.2/345/44).

Author contribution Amman Khokhar, Muhammad Shahbaz, Muhammad Faisal Maqsood, and Usman Zulfiqar conceived the idea and planned the work. Nargis Naz, Usama Zafar Iqbal, and Maheen Sara collected the data. Muhammad Aqeel, Noreen Khalid, and Ali Noman assisted in table and figure presentation. Faisal Zulfiqar, Khalid M. Al Syaad, and Manal Abdullah AlShaqhaa edited the draft. All authors read and approved the final manuscript.

Data availability Not applicable

Declarations

Ethics approval The authors declare that all the permissions or licenses were obtained to collect the data and that all study complies with relevant institutional, national, and international guidelines and legislation for research ethics.

Competing interests The authors declare no competing interests.

References

- Abobatta WF (2020) Plant responses and tolerance to combined salt and drought stress. Salt and Drought Stress Tolerance in Plants, Signaling Networks and Adaptive Mechanisms, pp 17–52
- Ahammed GJ, Li X, Yu J (2023) Introduction to plant hormones and climate change. In: Plant Hormones and Climate Change. Springer, pp 1–16
- Ahmad A, Ashraf S, Munawar N, Jamil A, Ghaffar A, Shahbaz M (2021) CRISPR/Cas-mediated abiotic stress tolerance in crops. The Future of Food Security, CRISPR Crops, pp 177–211
- Ahmad N, Jianyu L, Xu T, Noman M, Jameel A, Na Y, Fawei W (2019) Overexpression of a novel cytochrome P450 promotes flavonoid biosynthesis and osmotic stress tolerance in transgenic Arabidopsis. Genes 10(10):756
- Ahmad P, Ashraf M, Younis M, Hu X, Kumar A, Akram NA, Al-Qurainy F (2012) Role of transgenic plants in agriculture and biopharming. Biotechnol Adv 30:24–540
- Ahmed FE (2002) Detection of genetically modified organisms in foods. Trends Biotechnol 20(5):215–223
- Akhtar R, Sultana S, Masud MM, Jafrin N, Al-Mamun A (2021) Consumers' environmental ethics, willingness, and green consumerism between lower and higher income groups. Res Conserv Recycl 168:105274

- Al Anouti F (2014) Concerns regarding food biotechnology: an ongoing debate. J Biodiversity, Bioprospecting Dev 1:1000106. https://doi.org/10.4172/2376-0214.1000106
- Ali N, Datta SK, Datta K (2010) RNA interference in designing transgenic crops. GM Crops 1(4):207–213
- Al-Khayri JM, Rashmi R, Surya Ulhas R, Sudheer WN, Banadka A, Nagella P, Almaghasla MI (2023) The role of nanoparticles in response of plants to abiotic stress at physiological, biochemical, and molecular levels. Plants 12(2):292
- Amirhusin B (2023) Genetically modified organism status, regulation, approval, labeling, and consumer perception in ASEAN. GMOs and Political Stance. Elsevier, pp 129–150
- Anderson JT, Song BH (2020) Plant adaptation to climate change— Where are we? J Syst Evol 58:533–545
- Andow DA (2009) Genetically modified plants. Encyclopedia of Insects. Elsevier Inc., pp 406–410
- Andualem B, Seid A (2021) The role of green biotechnology through genetic engineering for climate change mitigation and adaptation, and for food security: current challenges and future perspectives. J Adv Biol Biotechnol 24:1–11
- Antle J, Capalbo S, Mooney S, Elliott E, Paustian K (2003) Spatial heterogeneity, contract design, and the efficiency of carbon sequestration policies for agriculture. J Environ Econ Manag 46(2):231–250
- Arpaia S, Christiaens O, Giddings K, Jones H, Mezzetti B, Moronta-Barrios F, . . . Smagghe G (2020) Biosafety of GM crop plants expressing dsRNA: data requirements and EU regulatory considerations. Front Plant Sci 11:940
- Ashokkumar S, Jaganathan D, Ramanathan V, Rahman H, Palaniswamy R, Kambale R, Muthurajan R (2020) Creation of novel alleles of fragrance gene OsBADH2 in rice through CRISPR/Cas9 mediated gene editing. PLoS One 15(8):e0237018
- Ayanoğlu FB, Elçin AE, Elçin YM (2020) Bioethical issues in genome editing by CRISPR-Cas9 technology. Turk J Biol 44(2):110
- Azadi H, Samiee A, Mahmoudi H, Jouzi Z, Rafiaani Khachak P, De Maeyer P, Witlox F (2016) Genetically modified crops and small-scale farmers: main opportunities and challenges. Crit Rev Biotechnol 36:434–446
- Bacha SAS, Iqbal B (2023) Advancing agro-ecological sustainability through emerging genetic approaches in crop improvement for plants. Funct Integr Genomics 23:145. https://doi.org/10.1007/ s10142-023-01074-4
- Bakshi A (2003) Potential adverse health effects of genetically modified crops. J Toxicol Environ Health Part B 6:211–225
- Balla K, Bencze S, Janda T, Veisz O (2009) Analysis of heat stress tolerance in winter wheat. Acta Agronomica Hungarica 57(4):437–444
- Bao AK, Wang SM, Wu GQ, Xi JJ, Zhang JL, Wang CM (2009) Overexpression of the Arabidopsis H+-PPase enhanced resistance to salt and drought stress in transgenic alfalfa (Medicago sativa L.). Plant Sci 176:232–240
- Basaran P, Kilic B, Soyyigit H, Sengun H (2004) Public perceptions of GMOs in food in Turkey: a pilot survey. J Food Agric Environ 2(3):25–28
- Batcho AA, Sarwar MB, Rashid B, Hassan S, Husnain T (2021) Heat shock protein gene identified from Agave sisalana (As HSP70) confers heat stress tolerance in transgenic cotton (*Gossypium hirsutum*). Theor Exp Plant Physiol 33:141–156
- Bawa A, Anilakumar K (2013) Genetically modified foods: safety, risks and public concerns—a review. J Food Sci Technol 50(6):1035–1046
- Beacham AM, Hand P, Barker GC, Denby KJ, Teakle GR, Walley PG, Monaghan JM (2018) Addressing the threat of climate change

to agriculture requires improving crop resilience to short-term abiotic stress. Outlook Agric 47(4):270–276

- Bhambhani S, Kondhare KR, Giri AP (2021) Diversity in chemical structures and biological properties of plant alkaloids. Molecules. 26:3374
- Bhat MA, Mir RA, Kumar V, Shah AA, Zargar SM, Rahman S, Jan AT (2021) Mechanistic insights of CRISPR/Cas-mediated genome editing towards enhancing abiotic stress tolerance in plants. Physiol Plant 172(2):1255–1268
- Bhattarai S, Harvey JT, Djidonou D, Leskovar DI (2021) Exploring morpho-physiological variation for heat stress tolerance in tomato. Plants 10(2):347
- Borrelli VM, Brambilla V, Rogowsky P, Marocco A, Lanubile A (2018) The enhancement of plant disease resistance using CRISPR/Cas9 technology. Front Plant Sci 9:1245
- Bouis HE, Chassy BM, Ochanda JO (2003) 2. Genetically modified food crops and their contribution to human nutrition and food quality. Trends Food Sci Technol 14(5-8):191–209
- Bressan RA, Bohnert HJ, Hasegawa PM (2008) Genetic engineering for salinity stress tolerance. Adv Plant Biochem Mol Biol 1:347–384
- Bruetschy C (2019) The EU regulatory framework on genetically modified organisms (GMOs). Transgenic Res 28:169–174
- Buhaug H, Gleditsch NP, Theisen OM (2008) Implications of climate change for armed conflict. World Bank, Washington, DC, p 2
- Butler D, Reichhardt T, Abbott A, Dickson D, Saegusa A (1999) Long-term effect of GM crops serves up food for thought. Nature 398(6729):651–656
- Cai S, Zhang Z, Huang S, Bai X, Huang Z, Zhang YJ, . . . You S (2021) CannabisGDB: a comprehensive genomic database for Cannabis Sativa L. Plant Biotechnol J 19(5):857
- Cao M, Narayanan M, Shi X, Chen X, Li Z, Ma Y (2023) Optimistic contributions of plant growth-promoting bacteria for sustainable agriculture and climate stress alleviation. Environ Res 217:114924
- Capecchi MR (2005) Gene targeting in mice: functional analysis of the mammalian genome for the twenty-first century. Nat Rev Genet 6:507–512
- Carpenter JE (2011) Impact of GM crops on biodiversity. GM crops 2(1):7–23
- Chakraborty S, Newton AC (2011) Climate change, plant diseases and food security: an overview. Plant Pathology. 60:2–14
- Chang Y, Nguyen BH, Xie Y, Xiao B, Tang N, Zhu W, Mou T, Xiong L (2017) Co-overexpression of the constitutively active form of OsbZIP46 and ABA-activated protein kinase SAPK6 improves drought and temperature stress resistance in rice. Front Plant Sci 8:1102
- Chaplin-Kramer R, Kremen C (2012) Pest control experiments show benefits of complexity at landscape and local scales. Ecol Appl 22:1936–1948
- Chaudhry A, Hassan AU, Khan SH et al (2023) The changing landscape of agriculture: role of precision breeding in developing smart crops. Funct Integr Genomics 23:167. https:// doi.org/10.1007/s10142-023-01093-1
- Chen M, Shelton A, Ye G-Y (2011) Insect-resistant genetically modified rice in China: from research to commercialization. Annu Rev Entomol 56:81–101
- Chilcoat D, Liu Z-B, Sander J (2017) Use of CRISPR/Cas9 for crop improvement in maize and soybean. Prog Mol Biol Transl Sci 149:27–46
- Chinnusamy V, Zhu J, Zhu J-K (2007) Cold stress regulation of gene expression in plants. Trends Plant Sci 12(10):444–451
- Choi I-Y, Um T, Chung G (2023) Chapter 7 Genetically modified organisms in Korea: state of affairs, policy, and regulation. In: Nawaz MA, Chung G, Golokhvast KS, Tsatsakis AM (eds) GMOs and Political Stance. Academic Press, pp 115–127

- Chokheli V, Rajput V, Dmitriev P, Varduny T, Minkina T, Singh RK, Singh A (2021) Status and policies of GM crops in Russia. In: Policy Issues in Genetically Modified Crops. Elsevier, pp 57–74
- Choudhary M, Wani SH, Kumar P et al (2019) QTLian breeding for climate resilience in cereals: progress and prospects. Funct Integr Genomics 19:685–701. https://doi.org/10.1007/ s10142-019-00684-1
- Chu VT, Weber T, Wefers B, Wurst W, Sander S, Rajewsky K, Kühn R (2015) Increasing the efficiency of homology-directed repair for CRISPR-Cas9-induced precise gene editing in mammalian cells. Nat Biotechnol 33:543–548
- Clive J (2008) Global status of commercialized Biotech/GM crops: 2008. ISAAA Brief No. 39. ISAAA, Ithaca, NY
- Cockburn A (2002) Assuring the safety of genetically modified (GM) foods: the importance of an holistic, integrative approach. J Biotechnol 98(1):79–106
- Conner AJ, Glare TR, Nap JP (2003) The release of genetically modified crops into the environment: part II. Overview of ecological risk assessment. Plant J 33(1):19–46
- Costa-Font M, Gil JM, Traill WB (2008) Consumer acceptance, valuation of and attitudes towards genetically modified food: review and implications for food policy. Food Policy 33(2):99–111
- Crist E (2013) On the poverty of our nomenclature. Environ Humanit 3(1):129–147
- Cui K, Shoemaker SP (2018) Public perception of genetically-modified (GM) food: a nationwide Chinese consumer study. npj Sci Food 2(1):10
- Cummins PL, Kannappan B, Gready JE (2019) Response: commentary: directions for optimization of photosynthetic carbon fixation: Rubisco's efficiency may not be so constrained after all. Front Plant Sci 10:1426
- Dale PJ, Clarke B, Fontes EM (2002) Potential for the environmental impact of transgenic crops. Nat Biotechnol 20(6):567–574
- Datta A (2013) Genetic engineering for improving quality and productivity of crops. Agric Food Secur 2(1):1–3
- De Santis B, Stockhofe N, Wal J-M, Weesendorp E, Lalles J-P, van Dijk J, ..., Onori R (2018) Case studies on genetically modified organisms (GMOs): potential risk scenarios and associated health indicators. Food Chem Toxicol 117:36-65
- Debbarma J, Sarki YN, Saikia B, Boruah HPD, Singha DL, Chikkaputtaiah C (2019) Ethylene response factor (ERF) family proteins in abiotic stresses and CRISPR–Cas9 genome editing of ERFs for multiple abiotic stress tolerance in crop plants: a review. Mol Biotechnol 61(2):153–172
- Delaney B, Goodman RE, Ladics GS (2018) Food and feed safety of genetically engineered food crops. Toxicol Sci 162:361–371
- Deng H, Hu R, Pray C, Jin Y (2019) Perception and attitude toward GM technology among agribusiness managers in China as producers and as consumers. Sustainability 11(5):1342
- Devos Y, Álvarez-Alfageme F, Gennaro A, Mestdagh S (2016) Assessment of unanticipated unintended effects of genetically modified plants on non-target organisms: a controversy worthy of pursuit? J Appl Entomol 140:1–10
- Doh JP, Guay TR (2006) Corporate social responsibility, public policy, and NGO activism in Europe and the United States: an institutional-stakeholder perspective. J Manag Stud 43(1):47–73
- Domingo JL (2016) Safety assessment of GM plants: an updated review of the scientific literature. Food Chem Toxicol 95:12–18
- Domingo JL, Bordonaba JG (2011) A literature review on the safety assessment of genetically modified plants. Environ Int 37(4):734–742
- Dona A, Arvanitoyannis IS (2009) Health risks of genetically modified foods. Crit Rev Food Sci Nutr 49:164–175

- Drost D, Long G, Wilson D, Miller B, Campbell W (1996) Barriers to adopting sustainable agricultural practices. J Ext 34(6):1–6
- Dubey A, Malla MA, Khan F, Chowdhary K, Yadav S, Kumar A, Khan ML (2019) Soil microbiome: a key player for conservation of soil health under changing climate. Biodivers Conserv 28:2405–2429
- Duchenne-Moutien RA, Neetoo H (2021) Climate change and emerging food safety issues: a review. J Food Prot 84(11):1884–1897
- Eckerstorfer M, Dolezel M, Greiter A, Miklau M, Heissenberger A, Steinbrecher RA (2020) Risk assessment of plants developed by new genetic modification techniques (nGMs): biosafety considerations for plants developed by genome editing and other new genetic modification techniques (nGMs) and considerations for their regulation: final report of the R&D project (FKZ: 3516 89 0400; lot1)
- El-Mounadi K, Morales-Floriano ML, Garcia-Ruiz H (2020) Principles, applications, and biosafety of plant genome editing using CRISPR-Cas9. Front Plant Sci 11:56
- Espinoza Cancino CG, Schlechter R, Herrera D, Torres E, Serrano A, Medina C (2013) Cisgenesis and intragenesis: new tools for improving crops
- Fand BB, Kamble AL, Kumar M (2012) Will climate change pose serious threat to crop pest management: A critical review. Int J Sci Res Pub 2:1–4
- Fang Y, Xiong L (2015) General mechanisms of drought response and their application in drought resistance improvement in plants. Cell Mol Life Sci 72:673–689
- Feng YL, Liu SC, Chen RD, Sun XN, Xiao JJ, Xiang JF, Xie AY (2023) Proximal binding of dCas9 at a DNA double strand break stimulates homology-directed repair as a local inhibitor of classical non-homologous end joining. Nucleic Acids Res 51:2740–2758
- Ferry N, Gatehouse AM (2009) Environmental impact of genetically modified crops: CABI
- Fesenko E, Edwards R (2014) Plant synthetic biology: a new platform for industrial biotechnology. J Exp Bot 65(8):1927–1937
- Fita A, Rodríguez-Burruezo A, Boscaiu M, Prohens J, Vicente O (2015) Breeding and domesticating crops adapted to drought and salinity: a new paradigm for increasing food production. Front Plant Sci 6:978
- Flexas J, Bota J, Galmes J, Medrano H, Ribas-Carbó M (2006) Keeping a positive carbon balance under adverse conditions: responses of photosynthesis and respiration to water stress. Physiol Plant 127(3):343–352
- Flexas J, Niinemets Ü, Gallé A, Barbour MM, Centritto M, Diaz-Espejo A, . . ., Rodriguez PL.(2013) Diffusional conductances to CO_2 as a target for increasing photosynthesis and photosynthetic water-use efficiency. Photosynth Res 117:45-59
- Fontes EM, Pires CS, Sujii ER, Panizzi AR (2002) The environmental effects of genetically modified crops resistant to insects. Neotrop Entomol 31:497–513
- Frizzi A, Huang S (2010) Tapping RNA silencing pathways for plant biotechnology. Plant Biotechnol J 8(6):655–677
- Gao Y, Zhao Y (2014) Self-processing of ribozyme-flanked RNAs into guide RNAs in vitro and in vivo for CRISPR mediated genome editing. J Integr Plant Biol 56:343–349
- Garland S, Curry HA (2022) Turning promise into practice: crop biotechnology for increasing genetic diversity and climate resilience. PLoS Biol 20(7):e3001716
- Gaskell G, Allum N, Wagner W, Kronberger N, Torgersen H, Hampel J, Bardes J (2004) GM foods and the misperception of risk perception. Risk Analysis: An Int J 24:185–194
- Geraghty R, Capes-Davis A, Davis J, Downward J, Freshney R, Knezevic I, . . . Stacey G (2014) Guidelines for the use of cell lines in biomedical research. Br J Cancer 111(6):1021-1046

- Gassmann AJ, Petzold-Maxwell JL, Keweshan RS, Dunbar MW (2011) Field-evolved resistance to Bt maize by western corn rootworm. PLoS One 6:e22629
- Gepts P (2002) A comparison between crop domestication, classical plant breeding, and genetic engineering. Crop Sci 42(6):1780–1790
- Ghimire B, Sapkota S, Bahri BA, Martinez-Espinoza AD, Buck JW, Mergoum M (2020) Fusarium head blight and rust diseases in soft red winter wheat in the southeast United States: state of the art, challenges and future perspective for breeding. Front Plant Sci 11:1080
- Ghimire BK, Yu CY, Kim W-R, Moon H-S, Lee J, Kim SH, Chung IM (2023) Assessment of benefits and risk of genetically modified plants and products: current controversies and perspective. Sustainability 15(2):1722
- Giddens A (1999) Risk and responsibility. Mod L Rev 62:1
- Goldstein DA, Tinland B, Gilbertson LA, Staub JM, Bannon GA, Goodman RE, McCoy RL, Silvanovich A (2005) Human safety and genetically modified plants: a review of antibiotic resistance markers and future transformation selection technologies. J Appl Microbiol 99:7–23
- Graham RD, Welch RM, Bouis HE (2001) Addressing micronutrient malnutrition through enhancing the nutritional quality of staple foods: principles, perspectives and knowledge gaps. Adv Agron 70:77–142
- Greef WD, Delon R, Block MD, Leemans J, Botterman J (1989) Evaluation of herbicide resistance in transgenic crops under field conditions. Bio/technology 7(1):61–64
- Gupta S, Kumar A, Patel R, Kumar V (2021) Genetically modified crop regulations: scope and opportunity using the CRISPR-Cas9 genome editing approach. Mol Biol Rep 48(5):4851–4863
- Ha CM, Rao X, Saxena G, Dixon RA (2021) Growth-defense tradeoffs and yield loss in plants with engineered cell walls. New Phytologist. 231:60–74
- Hall AJ, Richards RA (2013) Prognosis for genetic improvement of yield potential and water-limited yield of major grain crops. Field Crop Res 143:18–33
- Haque E, Taniguchi H, Hassan MM, Bhowmik P, Karim MR, Śmiech M, Zhao K, Rahman M, Islam T (2018) Application of CRISPR/ Cas9 genome editing technology for the improvement of crops cultivated in tropical climates: recent progress, prospects, and challenges. Front Plant Sci 9:617
- Hartwell LH, Hood L, Goldberg ML, Reynolds AE, Silver LM (2011) Genetics: from genes to genomes: McGraw-Hill
- Hasanuzzaman M, Bhuyan MB, Nahar K, Hossain MS, Mahmud JA, Hossen MS, . . . Fujita M (2018) Potassium: a vital regulator of plant responses and tolerance to abiotic stresses. Agronomy 8(3):31
- He JY, Ren YF, Zhu C, Yan YP, Jiang DA (2008) Effect of Cd on growth, photosynthetic gas exchange, and chlorophyll fluorescence of wild and Cd-sensitive mutant rice. Photosynthetica 46:466–470
- He R, Zhuang Y, Cai Y, Agüero CB, Liu S, Wu J, Deng S, Walker MA, Lu J, Zhang Y (2018) Overexpression of 9-cis-epoxycarotenoid dioxygenase cisgene in grapevine increases drought tolerance and results in pleiotropic effects. Front Plant Sci 9:970
- Head G, Tzotzos GT (2023) New genetic modification techniques: challenges and prospects. Present Knowl Food Saf:918–937
- Henry RJ (2014) Genomics strategies for germplasm characterization and the development of climate resilient crops. Front Plant Sci 5:68
- Hernández JA (2019) Salinity tolerance in plants: trends and perspectives. Int J Mol Sci 20(10):2408
- Hightower R, Baden C, Penzes E, Lund P, Dunsmuir P (1991) Expression of antifreeze proteins in transgenic plants. Plant Mol Biol 17:1013–1021

- Hmida-Sayari A, Gargouri-Bouzid R, Bidani A, Jaoua L, Savouré A, Jaoua S (2005) Overexpression of Δ 1-pyrroline-5-carboxylate synthetase increases proline production and confers salt tolerance in transgenic potato plants. Plant Sci 169:746–752
- Hoang TML, Tran TN, Nguyen TKT, Williams B, Wurm P, Bellairs S, Mundree S (2016) Improvement of salinity stress tolerance in rice: challenges and opportunities. Agronomy 6:54
- Howden SM, Soussana J-F, Tubiello FN, Chhetri N, Dunlop M, Meinke H (2007) Adapting agriculture to climate change. PNAS 104(50):19691–19696
- Howell EL, Wirz CD, Brossard D, Jamieson KH, Scheufele DA, Winneg KM, Xenos MA (2018) National Academies of Sciences, Engineering, and Medicine report on genetically engineered crops influences public discourse. Politics Life Sci 37(2):250–261
- Høyland-Kroghsbo NM, Muñoz KA, Bassler BL (2018) Temperature, by controlling growth rate, regulates CRISPR-Cas activity in Pseudomonas aeruginosa. MBio 9(6):e02184–e02118
- Huang K, Huang K (2017) New technology used in GMO safety assessment. Saf Assess Genetically Modified Foods, pp 181–206
- International Service for the Acquisition of Agri-biotech Applications (ISAAA) (2019) Biotech crops drive socioeconomic development and sustainable environment in the new frontier. ISAAA Brief:55–2019
- Irwin A (2001) Constructing the scientific citizen: science and democracy in the biosciences. Public Underst Sci 10(1):1–18
- Jacobsen S-E, Sørensen M, Pedersen SM, Weiner J (2013) Feeding the world: genetically modified crops versus agricultural biodiversity. Agron Sustain Dev 33:651–662
- Jagtap UB, Gurav RG, Bapat VA (2011) Role of RNA interference in plant improvement. Naturwissenschaften 98:473–492
- Jankowicz-Cieslak J, Mba C, Till BJ (2017) Mutagenesis for crop breeding and functional genomics. Protocols, Biotechnologies for Plant Mutation Breeding, pp 3–18
- Jiang GL (2013) Molecular markers and marker-assisted breeding in plants. Plant Breed Laboratories Fields 3:45–83
- Joy B (2000) Why the future doesn't need us, vol 8, Wired San Francisco, CA
- Juroszek P, Von Tiedemann A (2011) Potential strategies and future requirements for plant disease management under a changing climate. Plant Pathol 60:100–112
- Kamthan A, Chaudhuri A, Kamthan M, Datta A (2016) Genetically modified (GM) crops: milestones and new advances in crop improvement. Theor Appl Genet 129:1639–1655
- Katiyar-Agarwal S, Agarwal M, Grover A (2003) Heat-tolerant basmati rice engineered by over-expression of hsp101. Plant Mol Biol 51:677–686
- Kaur N, Alok A, Kaur N, Pandey P, Awasthi P, Tiwari S (2018) CRISPR/Cas9-mediated efficient editing in phytoene desaturase (PDS) demonstrates precise manipulation in banana cv. Rasthali Genome Funct Integr Genomics 18:89–99
- Kavhiza NJ, Zargar M, Prikhodko SI, Pakina EN, Murtazova KM-S, Nakhaev MR (2022) Improving crop productivity and ensuring food security through the adoption of genetically modified crops in sub-Saharan Africa. Agron 12:439
- Kawakami EM, Oosterhuis DM, Snider JL (2010) Physiological effects of 1-methylcyclopropene on well-watered and waterstressed cotton plants. J Plant Growth Regul 29:280–288
- Kennedy I (1999) Genetically modified crops: the ethical and social issues
- Key S, Ma JK, Drake PM (2008) Genetically modified plants and human health. J R Soc Med 101(6):290–298
- Khan NA, Syeed S, Masood A, Nazar R, Iqbal N (2010) Application of salicylic acid increases contents of nutrients and antioxidative metabolism in mungbean and alleviates adverse effects of salinity stress. Int J Plant Biol 1(1):e1

- Kim JH, Castroverde CDM, Huang S, Li C, Hilleary R, Seroka A, Wang J (2022) Increasing the resilience of plant immunity to a warming climate. Nature 607(7918):339–344
- Kim JJ, Park SI, Kim YH, Park HM, Kim YS, Yoon H-S (2020) Overexpression of a proton pumping gene OVP1 enhances salt stress tolerance, root growth and biomass yield by regulating ion balance in rice (*Oryza sativa* L.). Environ Exp Bot 175:104033
- Klümper W, Qaim M (2014) A meta-analysis of the impacts of genetically modified crops. PLoS One 9(11):e111629
- Koziel MG, Beland GL, Bowman C, Carozzi NB, Crenshaw R, Crossland L, Dawson J, Desai N, Hill M, Kadwell S, Launis K (1993) Field performance of elite transgenic maize plants expressing an insecticidal protein derived from Bacillus thuringiensis. Bio/technology 11:194–200
- Koźmińska A, Wiszniewska A, Hanus-Fajerska E, Muszyńska E (2018) Recent strategies of increasing metal tolerance and phytoremediation potential using genetic transformation of plants. Plant Biotechnol Rep 12:1–14
- Krimsky S (2019) GMOs decoded: a skeptic's view of genetically modified foods. MIT Press
- Ku MS, Ranade U, Hsu T, Cho D, Li X, Jiao D, . . . Matsuoka M (2000) Photosynthetic performance of transgenic rice plants overexpressing maize C_4 photosynthesis enzymes. In Studies in plant science 7:193–204. Elsevier
- Kuiper HA, Kleter GA, Noordam MY (2000) Risks of the release of transgenic herbicide-resistant plants with respect to humans, animals, and the environment. Crop Prot 19:773–778
- Kumar K, Gambhir G, Dass A, Tripathi AK, Singh A, Jha AK, Yadava P, Choudhary M, Rakshit S (2020) Genetically modified crops: current status and future prospects. Planta 251:1–27
- Kumar M, Prusty MR, Pandey MK, Singh PK, Guo B, Varshney RK (2023) Application of CRISPR-Cas9-mediated gene editing for abiotic stress management in crop plants. Front Plant Sci 14:1157678
- Kurreck J (2003) Antisense technologies: improvement through novel chemical modifications. Eur J Biochem 270(8):1628–1644
- Lal S, Gulyani V, Khurana P (2008) Overexpression of HVA1 gene from barley generates tolerance to salinity and water stress in transgenic mulberry (*Morus indica*). Transgenic Res 17:651–663
- Lehmann J, Bossio DA, Kögel-Knabner I, Rillig MC (2020) The concept and future prospects of soil health. Nature Rev Earth Environ 1(10):544–553
- Lenaerts B, Collard BC, Demont M (2019) Improving global food security through accelerated plant breeding. Plant Sci 287:110207
- Li T, Yang X, Yu Y, Si X, Zhai X, Zhang H, . . . Xu C (2018) Domestication of wild tomato is accelerated by genome editing. Nat Biotechnol 36(12):1160–1163
- Li Y, Zhang Y, Feng F, Liang D, Cheng L, Ma F, Shi S (2010) Overexpression of a Malus vacuolar Na+/H+ antiporter gene (MdNHX1) in apple rootstock M. 26 and its influence on salt tolerance. Plant Cell. Tissue Organ Cult (PCTOC) 102:337–345
- Li Z, Hu Q, Zhou M, Vandenbrink J, Li D, Menchyk N, . . . Sun D (2013) Heterologous expression of Os SIZ 1, a rice SUMO E 3 ligase, enhances broad abiotic stress tolerance in transgenic creeping bentgrass. Plant Biotechnol J 11(4):432–445
- Lin Q, Zong Y, Xue C, Wang S, Jin S, Zhu Z, Wang Y, Anzalone AV, Raguram A, Doman JL, Liu DR (2020) Prime genome editing in rice and wheat. Nat Biotechnol 38:582–585
- Liu J, Ahmad N, Hong Y, Zhu M, Zaman S, Wang N, Yao N, Liu X (2022b) Molecular characterization of an isoflavone 2'-hydroxylase generevealed positive insights into flavonoid accumulation and abiotic stress tolerance in safflower. Molecules 27:8001

- Liu W, Zhang B (2022) The landscape of genome sequencing and assembling in plants. Funct Integr Genomics 22:1147–1152. https://doi.org/10.1007/s10142-022-00916-x
- Liu Y, Wang R, Liu J, Lu H, Li H, Wang Y, Ni X, Li J, Guo Y, Ma H, Liao X (2022a) Base editor enables rational genome-scale functional screening for enhanced industrial phenotypes in Corynebacterium glutamicum. Sci Adv 8:eabq2157
- Liu X, He P, Chen W, Gao J (2019) Improving multi-task deep neural networks via knowledge distillation for natural language understanding. arXiv preprint arXiv:1904.09482
- Liu Z, Zhang S, Lock TR, Kallenbach RL, Yuan Z (2023) Aridity determines the effects of warming on community stability in Inner Mongolian grassland. Agric Forest Meteorol 329:109274
- Lombardo L, Coppola G, Zelasco S (2016) New technologies for insect-resistant and herbicide-tolerant plants. Trends Biotechnol 34(1):49–57
- Lou D, Wang H, Liang G, Yu D (2017) OsSAPK2 confers abscisic acid sensitivity and tolerance to drought stress in rice. Front Plant Sci 8:993
- Louis MES, Hess JJ (2008) Climate change: impacts on and implications for global health. Am J Prev Med 35(5):527–538
- Lu BR (2008) Transgene escape from GM crops and potential biosafety consequences: an environmental perspective. Collect Biosafety Rev 4:66–141
- Ma H, Liu C, Li Z, Ran Q, Xie G, Wang B, Fang S, Chu J, Zhang J (2018) ZmbZIP4 contributes to stress resistance in maize by regulating ABA synthesis and root development. Plant Physiol 178(2):753–770
- Maffioli SI, Zhang Y, Degen D, Carzaniga T, Del Gatto G, Serina S, . . Candiani G (2017) Antibacterial nucleoside-analog inhibitor of bacterial RNA polymerase. Cell 169(7):1240–1248. e1223
- Mafongoya P, Gubba A, Moodley V, Chapoto D, Kisten L, Phophi M (2019) Climate change and rapidly evolving pests and diseases in Southern Africa. New Front Nat Resour Manage Africa:41–57
- Maghari BM, Ardekani AM (2011) Genetically modified foods and social concerns. Avicenna J Med Biotechnol 3:109
- Mall T, Gupta M, Dhadialla TS, Rodrigo S (2019) Overview of biotechnology-derived herbicide tolerance and insect resistance traits in plant agriculture. Methods Mol Biol 1864:313–342
- Mallah N, Obeid M, Abou-Sleymane G (2017) Comprehensive matrices for regulatory approvals and genetic characterization of genetically modified organisms. Food Control 80. https://doi. org/10.1016/j.foodcont.2017.03.053
- Malzahn A, Lowder L, Qi Y (2017) Plant genome editing with TALEN and CRISPR. Cell Biosci 7:1–18
- Mansoor S, Amin I, Hussain M, Zafar Y, Briddon RW (2006) Engineering novel traits in plants through RNA interference. Trends Plant Sci 11(11):559–565
- Mao Y, Botella JR, Liu Y, Zhu J-K (2019) Gene editing in plants: progress and challenges. Natl Sci Rev 6(3):421–437
- Mao Y, Zhang Z, Feng Z, Wei P, Zhang H, Botella JR, Zhu JK (2016) Development of germ-line-specific CRISPR-Cas9 systems to improve the production of heritable gene modifications in Arabidopsis. Plant Biotechnol J 14(2):519–532
- Marchetti S, Delledonne M, Fogher C, Chiaba C, Chiesa F, Savazzini F, Giordano A (2000) Soybean Kunitz, C-II and PI-IV inhibitor genes confer different levels of insect resistance to tobacco and potato transgenic plants. Theor Appl Genet 101:519–526
- Masson-Delmotte V, Zhai P, Pörtner H-O, Roberts D, Skea J, Shukla PR, . . . Pidcock R (2018) Global warming of 1.5 C. Ipcc Spec Rep Impacts Glob Warming Of 1(5):43–50
- Mathesius CA, Sauve-Ciencewicki A, Anderson J, Cleveland C, Fleming C, Frierdich GE, . . . Lipscomb EA (2020) Recommendations for assessing human dietary exposure to newly expressed proteins in genetically modified crops. J Reg Sci 8:1–12

- Matyjaszczyk E (2018) "Biorationals" in integrated pest management strategies. J Plant Dis Prot 125(6):523–527
- Mayes S, Ho WK, Chai HH, Gao X, Kundy AC, Mateva KI, ... Licea LC (2019) Bambara groundnut: an exemplar underutilised legume for resilience under climate change. Planta 250:803–820
- Meng X, Wang JR, Wang GD, Liang XQ, Li XD, Meng QW (2015) An R2R3-MYB gene, LeAN2, positively regulated the thermotolerance in transgenic tomato. J Plant Physiol 175:1–8
- Mishra R, Joshi RK, Zhao K (2018) Genome editing in rice: recent advances, challenges, and future implications. Front Plant Sci 9:1361
- Molla KA, Sretenovic S, Bansal KC, Qi Y (2021) Precise plant genome editing using base editors and prime editors. Nat Plants 7(9):1166–1187
- Munaweera T, Jayawardana N, Rajaratnam R, Dissanayake N (2022) Modern plant biotechnology as a strategy in addressing climate change and attaining food security. Agric Food Secur 11:1–28
- Muringai V, Fan X, Goddard E (2020) Canadian consumer acceptance of gene-edited versus genetically modified potatoes: a choice experiment approach. Canadian J Agric Econ/Revue Canadienne d'agroeconomie 68(1):47–63
- Mushtaq M, Bhat JA, Mir ZA, Sakina A, Ali S, Singh AK, ... Bhat R (2018) CRISPR/Cas approach: a new way of looking at plantabiotic interactions. J Plant Physiol 224:156–162
- Myskja BK, Myhr AI (2020) Non-safety assessments of genome-edited organisms: should they be included in regulation? Sci Eng Ethics 26(5):2601–2627
- Nap JP, Metz PL, Escaler M, Conner AJ (2003) The release of genetically modified crops into the environment: part I. Overview of current status and regulations. Plant J 33(1):1–18
- National Academies of Sciences E and Medicine (2016) Chapter 9: Regulation of current and future genetically engineered crops. Genetically Engineered Crops: Experiences and Prospects. The National Academies Press. https://doi.org/10.17226/23395
- Nawaz K, Hussain K, Majeed A, Khan F, Afghan S, Ali K (2010) Fatality of salt stress to plants: morphological, physiological and biochemical aspects. Afr J Biotechnol 9:5475–5480
- Novak F, Brunner H (1992) Plant breeding: Induced mutation technology for crop improvement. IAEA Bull 4:25–33
- Oladosu Y, Rafii MY, Abdullah N, Hussin G, Ramli A, Rahim HA, . . . Usman M (2016) Principle and application of plant mutagenesis in crop improvement: a review. Biotechnol Biotechnol Equip 30(1):1–16
- Olesen JE, Bindi M (2002) Consequences of climate change for European agricultural productivity, land use and policy. Eur J Agron 16(4):239–262
- Ossowski S, Schwab R, Weigel D (2008) Gene silencing in plants using artificial microRNAs and other small RNAs. Plant J 53(4):674–690
- Otsuka Y (2003) 9. Socioeconomic considerations relevant to the sustainable development, use and control of genetically modified foods. Trends Food Sci Technol 14:294–318
- Pallis SJ (2021) Effects of a novel DsRNA-based insecticide on the Colorado potato beetle. The University of Maine
- Paris B, Vandorou F, Balafoutis AT, Vaiopoulos K, Kyriakarakos G, Manolakos D, Papadakis G (2022) Energy use in open-field agriculture in the EU: a critical review recommending energy efficiency measures and renewable energy sources adoption. Renew Sust Energ Rev 158:112098
- Park J-J, Dempewolf E, Zhang W, Wang Z-Y (2017) RNAguided transcriptional activation via CRISPR/dCas9 mimics overexpression phenotypes in Arabidopsis. PLoS One 12(6):e0179410
- Parmar N, Singh KH, Sharma D, Singh L, Kumar P, Nanjundan J, . . . Thakur AK (2017) Genetic engineering strategies for

biotic and abiotic stress tolerance and quality enhancement in horticultural crops: a comprehensive review 3. Biotech 7:1–35

- Patz JA, Graczyk TK, Geller N, Vittor AY (2000) Effects of environmental change on emerging parasitic diseases. Int J Parasitol 30(12-13):1395–1405
- Peace N (2020) Impact of climate change on insects, pest, diseases and animal biodiversity. Int J Enviro Sci Nat Resour 23(5):151–153
- Pechlaner G, Otero G (2008) The third food regime: neoliberal globalism and agricultural biotechnology in North America. Sociol Rural 48:351–371
- Pellegrino E, Bedini S, Nuti M, Ercoli L (2018) Impact of genetically engineered maize on agronomic, environmental and toxicological traits: a meta-analysis of 21 years of field data. Sci Rep 8:3113
- Phipps RH, Park J (2002) Environmental benefits of genetically modified crops: global and European perspectives on their ability to reduce pesticide use. J Anim Feed Sci 11:1–18
- Potrykus I (1991) Gene transfer to plants: assessment of published approaches and results. Annu Rev Plant Biol 42(1):205–225
- Pretty J, Ball A, Xiaoyun L, Ravindranath N (2002) The role of sustainable agriculture and renewable–resource management in reducing greenhouse–gas emissions and increasing sinks in China and India. Philos Trans R Soc London, Ser A 360(1797):1741–1761
- Pyzocha NK, Chen S (2018) Diverse class 2 CRISPR-Cas effector proteins for genome engineering applications. ACS Chem Biol 13:347–356
- Ramadan A, Alnufaei AA, Fiaz S et al (2023) Effect of salinity on ccmfn gene RNA editing of mitochondria in wild barley and uncommon types of RNA editing. Funct Integr Genomics 23:50. https://doi.org/10.1007/s10142-023-00978-5
- Raman R (2017) The impact of genetically modified (GM) crops in modern agriculture: a review. GM crops & food 8(4):195–208
- Rani SJ, Usha R (2013) Transgenic plants: types, benefits, public concerns and future. J Pharm Res 6(8):879–883
- Reddy PP (2013) Impact of climate change on insect pests, pathogens and nematodes. Pest Manage Horticult Ecosyst 19(2):225–233
- Ribaut J-M, Hoisington D (1998) Marker-assisted selection: new tools and strategies. Trends Plant Sci 3(6):236–239
- Rodríguez-Leal D, Lemmon ZH, Man J, Bartlett ME, Lippman ZB (2017) Engineering quantitative trait variation for crop improvement by genome editing. Cell 171(2):470–480 e478
- Rommens CM, Haring MA, Swords K, Davies HV, Belknap WR (2007) The intragenic approach as a new extension to traditional plant breeding. Trends Plant Sci 12(9):397–403
- Romo CM, Tylianakis JM (2013) Elevated temperature and drought interact to reduce parasitoid effectiveness in suppressing hosts. PloS one 8:e58136
- Roos J, Hopkins R, Kvarnheden A, Dixelius C (2011) The impact of global warming on plant diseases and insect vectors in Sweden. Eur J Plant Pathol 129:9–19
- Saeed F, Chaudhry UK, Raza A et al (2023) Developing future heatresilient vegetable crops. Funct Integr Genomics 23:47. https:// doi.org/10.1007/s10142-023-00967-8
- Sahu PK, Sao R, Mondal S, Vishwakarma G, Gupta SK, Kumar V, .
 . Das BK (2020) Next generation sequencing based forward genetic approaches for identification and mapping of causal mutations in crop plants: a comprehensive review. Plants 9(10):1355
- Sainger M, Sainger PA, Chaudhary D, Jaiwal R, Singh RP, Dhankher OP, Jaiwal PK (2015) GM crops for developing world in the era of climate change: for increase of farmer's income, poverty alleviation, nutrition and health. Genet Manipulation Plants Mitig Clim Chang, pp 223–241

- Šamajová O, Plíhal O, Al-Yousif M, Hirt H, Šamaj J (2013) Improvement of stress tolerance in plants by genetic manipulation of mitogen-activated protein kinases. Biotechnol Adv 31(1):118–128
- Sanahuja G, Banakar R, Twyman RM, Capell T, Christou P (2011) Bacillus thuringiensis: a century of research, development and commercial applications. Plant Biotechnol J 9:283–300
- Sanders RA, Hiatt W (2005) Tomato transgene structure and silencing. Nat Biotechnol 23(3):287–289
- Santosh Kumar V, Verma RK, Yadav SK, Yadav P, Watts A, Rao M, Chinnusamy V (2020) CRISPR-Cas9 mediated genome editing of drought and salt tolerance (OsDST) gene in indica mega rice cultivar MTU1010. Physiol Mol Biol Plants 26:1099–1110
- Scheelbeek PF, Bird FA, Tuomisto HL, Green R, Harris FB, Joy EJ, ... Dangour AD (2018) Effect of environmental changes on vegetable and legume yields and nutritional quality. Proc Natl Acad Sci 115(26):6804–6809
- Schmidhuber J, Tubiello FN (2007) Global food security under climate change. Proc Natl Acad Sci 104(50):19703–19708
- Schouten HJ, Krens FA, Jacobsen E (2006) Cisgenic plants are similar to traditionally bred plants: international regulations for genetically modified organisms should be altered to exempt cisgenesis. EMBO Rep 7:750–753
- Sedeek KE, Mahas A, Mahfouz M (2019) Plant genome engineering for targeted improvement of crop traits. Front Plant Sci 10:114
- Sendhil R, Nyika J, Yadav S, Mackolil J, Workie E, Ragupathy R, Ramasundaram P (2022) Genetically modified foods: bibliometric analysis on consumer perception and preference. GM Crops Food 13(1):65
- Séralini G-E, Mesnage R, Clair E, Gress S, De Vendômois JS, Cellier D (2011) Genetically modified crops safety assessments: present limits and possible improvements. Environ Sci Eur 23(1):1–10
- Shah SH, Ali S, Hussain Z, Jan SA, Ali GM (2016) Genetic improvement of tomato (Solanum lycopersicum) with AtDREB1A gene for cold stress tolerance using optimized Agrobacterium-mediated transformation system. Int J Agric Biol 18:471–482
- Shakoor U, Saboor A, Ali I, Mohsin A (2011) Impact of climate change on agriculture: empirical evidence from arid region. Pak J Agric Sci 48(4):327–333
- Shen C, Que Z, Xia Y, Tang N, Li D, He R, Cao M (2017) Knock out of the annexin gene OsAnn3 via CRISPR/Cas9-mediated genome editing decreased cold tolerance in rice. J Plant Biol 60:539–547
- Shi J, Gao H, Wang H, Lafitte HR, Archibald RL, Yang M, Hakimi SM, Mo H, Habben JE (2017) ARGOS 8 variants generated by CRISPR-Cas9 improve maize grain yield under field drought stress conditions. Plant Biotechnol J 15:207–216
- Shi Y, O'Brien JE, Fard A, Mannion JD, Wang D, Zalewski A (1996) Adventitial myofibroblasts contribute to neointimal formation in injured porcine coronary arteries. Circulation 94(7):1655–1664
- Shiferaw B, Smale M, Braun H-J, Duveiller E, Reynolds M, Muricho G (2013) Crops that feed the world 10. Past successes and future challenges to the role played by wheat in global food security. Food Secur 5:291–317
- Shreni Agrawal ER (2022) A review: Agrobacterium-mediated gene transformation to increase plant productivity. J Phytopharm 11:111–117
- Shrestha S (2019) Effects of climate change in agricultural insect pest. Acta Sci Agric 3(12):74–80
- Shukla D, Trivedi PK, Nath P, Tuteja N (2016) Metallothioneins and phytochelatins: role and perspectives in heavy metal (loid) s stress tolerance in crop plants. Abiotic Stress response in plants 29:237–264

- Sim J-E, Oh S-D, Kang K, Shin Y-M, Yun D-W, Baek S-H, ... Kim J-K (2023) Metabolite profiling to evaluate metabolic changes in genetically modified protopanaxadiol-enriched rice. Plants 12(4):758
- Singh R, Singh G (2017) Traditional agriculture: a climate-smart approach for sustainable food production. Energy, Ecol Environ 2:296–316
- Singh S, Chopperla R, Shingote P, Chhapekar SS, Deshmukh R, Khan S, Solanke AU (2021) Overexpression of EcDREB2A transcription factor from finger millet in tobacco enhances tolerance to heat stress through ROS scavenging. J Biotechnol 336:10–24
- Skendžić S, Zovko M, Živković IP, Lešić V, Lemić D (2021) The impact of climate change on agricultural insect pests. Insects 12(5):440
- Sleenhoff S, Osseweijer P (2013) Consumer choice: linking consumer intentions to actual purchase of GM labeled food products. GM Crops Food 4:166–171
- Smit B, Burton I, Klein RJ (2000) An anatomy of adaptation to climate change and variability. Springer
- Snow AA, Andow DA, Gepts P, Hallerman EM, Power A, Tiedje JM, Wolfenbarger L (2005) Genetically engineered organisms and the environment: current status and recommendations 1. Ecol Appl 15(2):377–404
- Snow AA, Palma PM (1997) Commercialization of transgenic plants: potential ecological risks. BioScience 47(2):86–96
- Strobbe S, Wesana J, Van Der Straeten D, De Steur H (2023) Public acceptance and stakeholder views of gene edited foods: a global overview. Trends Biotechnol 41:736–740
- Su T, Liu F, Gu P, Jin H, Chang Y, Wang Q, Liang Q, Qi Q (2016) A CRISPR-Cas9 assisted non-homologous end-joining strategy for one-step engineering of bacterial genome. Sci Rep 6:37895
- Sufyan M, Daraz U, Hyder S et al (2023) An overview of genome engineering in plants, including its scope, technologies, progress and grand challenges. Funct Integr Genomics 23:119. https://doi. org/10.1007/s10142-023-01036-w
- Suldovsky B, Akin H (2023) The role of trust in communicating scientific consensus and the environmental benefits of genetically engineered crops: experimental evidence of a backfire effect. Environ Commun 17:101–118
- Sun Y, Alseekh S, Fernie AR (2023) Plant secondary metabolic responses to global climate change: a metaanalysis in medicinal and aromatic plants. Glob Chang Biol 29:477–504
- Sundström JF, Albihn A, Boqvist S, Ljungvall K, Marstorp H, Martiin C, . . . Magnusson U (2014) Future threats to agricultural food production posed by environmental degradation, climate change, and animal and plant diseases–a risk analysis in three economic and climate settings. Food Secur 6:201–215
- Sustek-Sánchez F, Rognli OA, Rostoks N, Sõmera M, Jaškūnė K, Kovi MR, Statkevičiūtė G, Sarmiento C (2023) Improving abiotic stress tolerance of forage grasses–prospects of using genome editing. Frontiers in Plant Science 14:1127532
- Suzuki N, Rivero RM, Shulaev V, Blumwald E, Mittler R (2014) Abiotic and biotic stress combinations. New Phytol 203(1):32–43
- Tang G, Galili G (2004) Using RNAi to improve plant nutritional value: from mechanism to application. Trends Biotechnol 22(9):463–469
- Tang J, Collins H, Metz T, Earle E, Zhao J, Roush R, Shelton A (2001) Greenhouse tests on resistance management of Bt transgenic plants using refuge strategies. J Econ Entomol 94(1):240–247
- Thole V, Alves SC, Worland B, Bevan MW, Vain P (2009) A protocol for efficiently retrieving and characterizing flanking sequence tags (FSTs) in Brachypodium distachyon T-DNA insertional mutants. Nat Protoc 4(5):650–661
- Thompson PB (1997) Food biotechnology's challenge to cultural integrity and individual consent. Hastings Cent Rep 27:34–39

- Tiedje JM, Colwell RK, Grossman YL, Hodson RE, Lenski RE, Mack RN, Regal PJ (1989) The planned introduction of genetically engineered organisms: ecological considerations and recommendations. Ecology 70:298–315
- Tien Lea D, Duc Chua H, Quynh Lea N (2016) Improving nutritional quality of plant proteins through genetic engineering. Curr Genomics 17(3):220–229
- Tsagaye D (2021) Application of genetic fingerprint/recombinant DNA technology in plant breeding: a review. 7:10. https://doi.org/10. 14662/ARJASR2019.019
- Tzfira T, Citovsky V (2006) Agrobacterium-mediated genetic transformation of plants: biology and biotechnology. Curr Opin Biotechnol 17(2):147–154
- Uchida M, Li XW, Mertens P, Alpar HO (2009) Transfection by particle bombardment: delivery of plasmid DNA into mammalian cells using gene gun. Biochim Biophys Acta Gen Subj 1790(8):754–764
- Usak M, Erdogan M, Prokop P, Ozel M (2009) High school and university students' knowledge and attitudes regarding biotechnology: a Turkish experience. Biochem Mol Biol Educ 37(2):123–130
- Uzogara SG (2000) The impact of genetic modification of human foods in the 21st century: a review. Biotechnol Adv 18(3):179–206
- Vain P, Thole V (2009) Gene insertion patterns and sites. Methods Mol Biol (Clifton, N.J.) 478:203–226. https://doi.org/10.1007/ 978-1-59745-379-0_13
- Van Esse HP, Reuber TL, van der Does D (2020) Genetic modification to improve disease resistance in crops. New Phytol 225(1):70–86
- Vats S (2015) Herbicides: history, classification and genetic manipulation of plants for herbicide resistance. Sustain Agric Rev 15:153–192
- Vaughn T, Cavato T, Brar G, Coombe T, DeGooyer T, Ford S, Groth M, Howe A, Johnson S, Kolacz K, Pilcher C (2005) A method of controlling corn rootworm feeding using a Bacillus thuringiensis protein expressed in transgenic maize. Crop Sci 45:931–938
- Veress M, Zentai Z, Péntek K, Mitre Z, Deák G, Samu S (2013) Flow dynamics and shape of rinnenkarren systems. Geomorphology 198:115–127
- Verma C, Nanda S, Singh RK, Singh RB, Mishra S (2011) A review on impacts of genetically modified food on human health. The Open Nutraceuticals J 4:3–11
- Voytas DF (2013) Plant genome engineering with sequence-specific nucleases. Annu Rev Plant Biol 64:327–350
- Vu TV, Das S, Tran MT, Hong JC, Kim JY (2020) Precision genome engineering for the breeding of tomatoes: recent progress and future perspectives. Front Genome Editing 2:612137
- Wahid A, Gelani S, Ashraf M, Foolad MR (2007) Heat tolerance in plants: an overview. Environ Exp Bot 61(3):199–223
- Waldvogel AM, Feldmeyer B, Rolshausen G, Exposito-Alonso M, Rellstab C, Kofler R, . . . Bataillon T (2020) Evolutionary genomics can improve prediction of species' responses to climate change. Evol Lett 4(1):4–18
- Walters R (2004) Criminology and genetically modified food. Br J Criminol 44(2):151–167
- Walther G-R, Roques A, Hulme PE, Sykes MT, Pyšek P, Kühn I, ... Bugmann H (2009) Alien species in a warmer world: risks and opportunities. Trends Ecol Evol 24(12):686–693
- Wang B, Zhong Z, Wang X, Han X, Yu D, Wang C, . . . Zhang Y (2020) Knockout of the OsNAC006 transcription factor causes drought and heat sensitivity in rice. Int J Mol Sci 21(7):2288
- Wang L, Chen L, Li R, Zhao R, Yang M, Sheng J, Shen L (2017) Reduced drought tolerance by CRISPR/Cas9-mediated SIMAPK3 mutagenesis in tomato plants. J Agric Food Chem 65(39):8674–8682
- Wang M, Zheng Q, Shen Q, Guo S (2013) The critical role of potassium in plant stress response. Int J Mol Sci 14(4):7370–7390

- Wang Y, Li Z, Ahmad N, Sheng X, Iqbal B, Naeem M, . . . Liu X (2023) Unraveling the functional characterization of a jasmonateinduced flavonoid biosynthetic CYP45082G24 gene in *Carthamus tinctorius*. Funct Integr Genomics 23(2):172
- Wang Z, Yang C, Chen H, Wang P, Wang P, Song C, Zhang X, Wang D (2018) Multi-gene co-expression can improve comprehensive resistance to multiple abiotic stresses in Brassica napus L. Plant Sci 274:410–419
- Wei P, Wang L, Liu A, Yu B, Lam H-M (2016) GmCLC1 confers enhanced salt tolerance through regulating chloride accumulation in soybean. Front Plant Sci 7:1082
- Wheeler T, Von Braun J (2013) Climate change impacts on global food security. Science 341(6145):508–513
- Wijewardene I, Mishra N, Sun L, Smith J, Zhu X, Payton P, Shen G, Zhang H (2020) Improving drought-, salinity-, and heat-tolerance in transgenic plants by co-overexpressing Arabidopsis vacuolar pyrophosphatase gene AVP1 and Larrea Rubisco activase gene RCA. Plant Sci 296:110499
- Wong AY-T, Chan AW-K (2016) Genetically modified foods in China and the United States: a primer of regulation and intellectual property protection. Food Sci Human Wellness 5(3):124–140
- Xiong Y, Zeng H, Zhang Y, Xu D, Qiu D (2013) Silencing the HaHR3 gene by transgenic plant-mediated RNAi to disrupt Helicoverpa armigera development. Int J Biol Sci 9(4):370–381
- Xu R, Yang Y, Qin R, Li H, Qiu C, Li L, . . . Yang J (2016) Rapid improvement of grain weight via highly efficient CRISPR/Cas9mediated multiplex genome editing in rice. J Genet Genomics= Yi chuan xue bao 43(8):529–532
- Yan L, Kerr PS (2002) Genetically engineered crops: their potential use for improvement of human nutrition. Nutr Rev 60:135–141
- Yang J, Yu S, Shi G, Yan L, Lv R, Ma Z, Wang L (2022) Comparative analysis of R2R3-MYB transcription factors in the flower of Iris laevigata identifies a novel gene regulating tobacco cold tolerance. Plant Biol 24(6):1066–1075
- Yarra R, Kirti P (2019) Expressing class I wheat NHX (TaNHX2) gene in eggplant (*Solanum melongena* L.) improves plant performance under saline condition. Funct Integr Genomics 19:541–554
- Yarra R, Sahoo L (2021) Base editing in rice: current progress, advances, limitations, and future perspectives. Plant Cell Rep 40:595–604

- Zandalinas SI, Fritschi FB, Mittler R (2021) Global warming, climate change, and environmental pollution: recipe for a multifactorial stress combination disaster. Trends Plant Sci 26(6):588–599
- Zetterberg C, Edvardsson Björnberg K (2017) Time for a new EU regulatory framework for GM crops? J Agric Environ Ethics 30:325–347
- Zhang HX, Hodson JN, Williams JP, Blumwald E (2001) Engineering salt-tolerant Brassica plants: characterization of yield and seed oil quality in transgenic plants with increased vacuolar sodium accumulation. Proc Natl Acad Sci 98:12832–12836
- Zhang P, Zhu H (2023) Anthocyanins in plant food: current status, genetic modification, and future perspectives. Molecules 28(2):866
- Zhang S, Jiao Z, Liu L, Wang K, Zhong D, Li S, Cui X (2018) Enhancer-promoter interaction of SELF PRUNING 5G shapes photoperiod adaptation. Plant Physiol 178(4):1631–1642
- Zhao M, Lin Y, Chen H (2020) Improving nutritional quality of rice for human health. Theor Appl Genet 133:1397–1413
- Zhou S, Hu T, Zhu R, Huang J, Shen L (2021) A novel irrigation canal scheduling approach without relying on a prespecified canal water demand process. J Clean Prod 282:124253
- Zhu B, Ye C, Lü H, Chen X, Chai G, Chen J, Wang C (2006) Identification and characterization of a novel heat shock transcription factor gene, GmHsfA1, in soybeans (Glycine max). J Plant Res 119:247–256
- Zhu Z, Piao S, Myneni RB, Huang M, Zeng Z, Canadell JG, . . . Arneth A (2016) Greening of the Earth and its drivers. Nat Clim Chang 6(8):791–795
- Zuker A, Tzfira T, Scovel G, Ovadis M, Shklarman E, Itzhaki H, Vainstein A (2001) RolC-transgenic carnation with improved horticultural traits: quantitative and qualitative analyses of greenhouse-grown plants. J Am Soc Hortic Sci 126(1):13–18
- Zulfiqar F (2021) Effect of seed priming on horticultural crops. Sci Hortic 286:110197
- Zulfiqar F, Ashraf M (2022) Antioxidants as modulators of arsenicinduced oxidative stress tolerance in plants: an overview. J Hazard Mater 427:127891

Publisher's note Springer Nature remains neutral with regard to jurisdictional claims in published maps and institutional affiliations.